# Neap

### **Trial Examination 2021**

# VCE Chemistry Unit 2

# Written Examination

# **Question and Answer Booklet**

Reading time: 15 minutes Writing time: 1 hour 30 minutes

Student's Name:

Teacher's Name:

#### Structure of booklet Number of questions Number of questions Number of questions

Section	questions	to be answered	marks	
А	20	20	20	
В	6	6	55	
			Total 75	

Students are permitted to bring into the examination room: pens, pencils, highlighters, erasers, sharpeners, rulers and one scientific calculator.

Students are NOT permitted to bring into the examination room: blank sheets of paper and/or correction fluid/tape.

#### Materials supplied

Question and answer booklet of 18 pages

Data booklet

Answer sheet for multiple-choice questions

#### Instructions

Write your **name** and your **teacher's name** in the space provided above on this page, and on the answer sheet for multiple-choice questions.

Unless otherwise indicated, the diagrams in this booklet are not drawn to scale.

All written responses must be in English.

#### At the end of the examination

Place the answer sheet for multiple-choice questions inside the front cover of this booklet.

You may keep the data booklet.

# Students are NOT permitted to bring mobile phones and/or any other unauthorised electronic devices into the examination room.

Neap<sup>®</sup> Education (Neap) Trial Exams are licensed to be photocopied or placed on the school intranet and used only within the confines of the school purchasing them, for the purpose of examining that school's students only. They may not be otherwise reproduced or distributed. The copyright of Neap Trial Exams remains with Neap. No Neap Trial Exam or any part thereof is to be issued or passed on by any person to any party inclusive of other schools, non-practising teachers, coaching colleges, tutors, parents, students, publishing agencies or websites without the express written consent of Neap.

#### SECTION A – MULTIPLE-CHOICE QUESTIONS

#### **Instructions for Section A**

Answer **all** questions in pencil on the answer sheet provided for multiple-choice questions.

Choose the response that is **correct** or that **best answers** the question.

A correct answer scores 1; an incorrect answer scores 0.

Marks will **not** be deducted for incorrect answers.

No marks will be given if more than one answer is completed for any question.

Unless otherwise indicated, the diagrams in this booklet are **not** drawn to scale.

#### Question 1

A gas is produced in the reaction of an acid with

- A. either a metal or a metal carbonate.
- **B.** either a metal hydroxide or a metal carbonate.
- **C.** either a metal or a metal hydroxide.
- **D.** any one of a metal, a metal carbonate or a metal hydroxide.

#### **Question 2**

What types of bonding are present in a solution of sodium chloride dissolved in water?

- A. dispersion forces, hydrogen bonding and ion-dipole attraction only
- **B.** hydrogen bonding, ion–dipole attraction and covalent bonds only
- C. ion-dipole attraction, covalent bonds and dispersion forces only
- D. covalent bonds, dispersion forces, hydrogen bonding and ion-dipole attraction

#### **Question 3**

Which one of the following properties or uses of water is **most** influenced by the value for the specific heat capacity of water?

- A. Water dissolves many polar and ionic substances.
- **B.** Water is used in car radiators as an engine coolant.
- C. Water expands on freezing.
- **D.** Water is sprayed onto skin in hot weather as a cooling mechanism.

#### **Question 4**

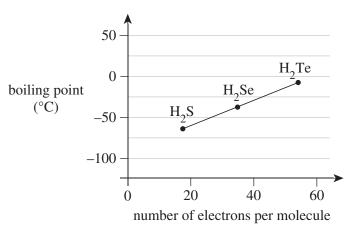
2.00 g of solid KNO<sub>3</sub> was dissolved in 350 mL of pure water.

What is the molarity of the solution?

- **A.** 0.0198 M
- **B.** 0.0565 M
- **C.** 1.32 M
- **D.** 5.78 M

#### Use the following information to answer Questions 5–7.

A graph of the boiling points of the hydrides of some group 16 elements against the number of electrons per molecule is shown below.



#### Question 5

Which one of the following gives the correct shape and polarity of the hydride molecules shown in the graph?

- A. linear and polar
- **B.** V-shaped and polar
- C. linear and non-polar
- **D.** V-shaped and non-polar

#### **Question 6**

The hydride of a group 16 element with the lowest molar mass is not shown in the graph above. How many electrons does a molecule of this hydride have?

- **A.** 8
- **B.** 9
- **C.** 10
- **D.** 12

#### **Question 7**

The boiling point of the hydride with the lowest molar mass (referred to in Question 6) is likely to be

- A. lower than -80°C because the intermolecular forces are so weak.
- **B.** -80°C because this hydride follows the trend of the other hydrides in the graph.
- C. higher than  $-80^{\circ}$ C due to the strength of the bonding between the molecules.
- **D.** higher than  $-80^{\circ}$ C due to the strong covalent bonding within the molecules.

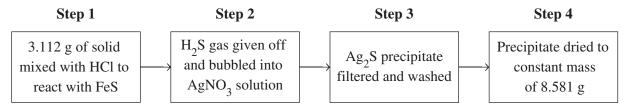
#### **Question 8**

Which one of the following species is amphiprotic?

- A. HCO<sub>3</sub>
- **B.**  $S^{2-}$
- C.  $H_3O^+$
- **D.**  $H_2SO_4$

#### Use the following information to answer Questions 9–12.

Gravimetric analysis was used to check the percentage purity of a sample of iron(II) sulfide (FeS) using the method shown in the flow chart below.



The reaction in step 1 is shown by the following ionic equation.

$$\operatorname{FeS}(s) + 2\operatorname{H}_{3}\operatorname{O}^{+}(\operatorname{aq}) \to \operatorname{Fe}^{2+}(\operatorname{aq}) + \operatorname{H}_{2}\operatorname{S}(g) + 2\operatorname{H}_{2}\operatorname{O}(l)$$

#### **Question 9**

H<sub>2</sub>S is an acidic gas.

The simplest way to demonstrate this is to

- A. perform an acid–base titration.
- **B.** use a moist strip of litmus paper.
- C. bubble the gas into water and measure the conductivity of the solution.
- **D.** conduct a colorimetry test.

#### **Question 10**

Why is it important that AgNO<sub>3</sub> is used in excess in step 2?

- A. to ensure that none of the gas remains unreacted
- **B.** to ensure that some unreacted  $AgNO_3$  can be removed in step 3
- C. to lower the mass of the precipitate so that filtration is quicker
- **D.** to prevent some precipitate being lost in filtration

#### Question 11

The washing in step 3 removes any

- A. excess precipitate.
- **B.** unreacted acid from step 1.
- C. soluble ions trapped on the surface of the precipitate.
- **D.** insoluble material remaining from step 1.

#### Question 12

What percentage of the 3.112 g of solid in step 1 was impurities?

- **A.** 2.2%
- **B.** 4.4%
- **C.** 8.8%
- **D.** greater than 8.8%

#### Use the following information to answer Questions 13 and 14.

The solubility (in g per 100 g of water) of two substances at different temperatures is shown in the table below.

	0°C	20°C	60°C
Substance X	90	53	17
Substance Y	77	82	110

#### Question 13

Substance X is most likely to be a

- A. group 18 gas.
- **B.** compound composed of positive and negative ions.
- C. non-polar covalent compound.
- **D.** gas composed of polar molecules.

#### Question 14

Substance Y is most likely to be a

- A. group 18 gas.
- **B.** compound composed of positive and negative ions.
- C. non-polar covalent compound.
- **D.** gas composed of polar molecules.

#### Use the following information to answer Questions 15 and 16.

In a 0.50 M solution of a particular acid, six molecules in every thousand react with water molecules to produce hydrogen ions.

#### **Question 15**

This solution is best described as a

- A. concentrated strong acid.
- **B.** dilute strong acid.
- C. concentrated weak acid.
- **D.** dilute weak acid.

#### **Question 16**

What is the pH of this acidic solution?

- **A.** 0.30
- **B.** 0.78
- **C.** 2.5
- **D.** 6.0

#### Use the following information to answer Questions 17–19.

An accidental spill at a food manufacturing industry released vinegar into stormwater drains. Volumetric analysis was used to determine the concentration of the monoprotic ethanoic acid present in the vinegar so that it could be neutralised. A 20.0 mL sample of the vinegar reacted with 23.45 mL of 0.945 M sodium hydroxide solution using a phenolphthalein indicator. The chemical equation for the analysis is as follows.

$$H^+(aq) + OH^-(aq) \rightarrow H_2O(l)$$

#### **Question 17**

During the titration experiment the following glassware was used.

- I 20.0 mL pipette
- II 50.0 mL burette
- III 150 mL conical flask

Which glassware may be given a final rinse with water prior to use without affecting the outcome of the titration?

- A. I and II only
- **B.** I, II and III
- C. III only
- **D.** none of I, II or III as all glassware must be dry before use

#### **Question 18**

Phenolphthalein was chosen as the indicator in this analysis because it gives a sharp endpoint when a

- **A.** strong base reacts with a strong acid.
- **B.** weak base reacts with a weak acid.
- C. weak base reacts a strong acid.
- **D.** strong base reacts with a weak acid.

#### **Question 19**

What is the concentration of ethanoic acid in the vinegar?

- A. 0.0222 M
- **B.** 0.443 M
- **C.** 0.903 M
- **D.** 1.11 M

#### **Question 20**

Which one of the following solutions would be expected to show the highest electrical conductivity at 25°C?

- A.  $0.20 \text{ M Ca(NO_3)}_2$
- **B.** 0.25 M NaCl
- C. 0.30 M NH<sub>3</sub>
- **D.** 0.40 M CH<sub>3</sub>OH

#### END OF SECTION A

#### SECTION B

#### **Instructions for Section B**

Answer **all** questions in the spaces provided.

Give simplified answers to all numerical questions, with an appropriate number of significant figures; unsimplified answers will not be given full marks.

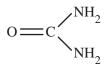
Show all working in your answers to numerical questions; no marks will be given for an incorrect answer unless it is accompanied by details of the working.

Ensure chemical equations are balanced and that the formulas for individual substances include an indication of state, for example,  $H_2(g)$ , NaCl(s).

Unless otherwise indicated, the diagrams in this booklet are **not** drawn to scale.

#### Question 1 (9 marks)

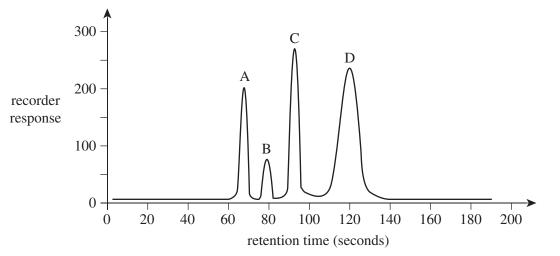
Urea is an important compound used in industry to manufacture other chemicals, and is also used by farmers as a fertiliser because it contains a high proportion of nitrogen. Urea has a very high solubility of over 1000 g per litre of water. The structure of urea is shown below.



**a.** With reference to structure and bonding, explain why urea is highly soluble in water. In your answer, include a diagram of water molecules interacting with a urea molecule and label this interaction.

3 marks

**b.** Urea is used to manufacture pesticides for use by farmers to control unwanted insects. High-performance liquid chromatography (HPLC) was used to analyse a mixture of four such pesticides, labelled A, B, C and D. The output of the analysis is shown below.



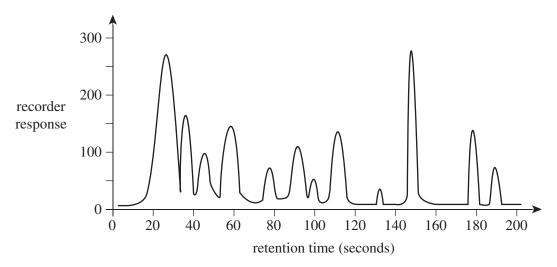
**i.** Which pesticide has the strongest attraction to the stationary phase in the HPLC column? Explain your choice.

**ii.** Assuming the column has the same sensitivity to each of the pesticides, which pesticide has the highest concentration? Explain your choice.

2 marks

8

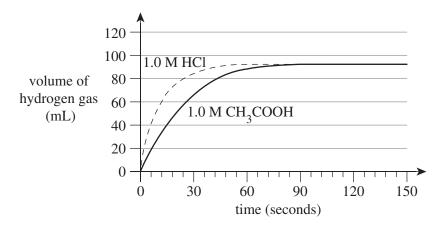
**iii.** A certain farmer uses urea-based pesticides. After dead fish were found in a dam on the farmer's property, water samples were taken and analysed by HPLC using the same column under identical conditions. The output of the analysis is shown below.



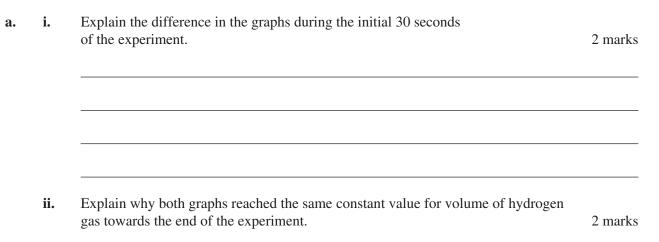
Based on the HPLC results, explain which of the pesticides could **not** be implicated in the deaths of the fish. 2 marks

#### Question 2 (11 marks)

An experiment was set up by placing 20.0 mL of 1.0 M hydrochloric acid and 20.0 mL of 1.0 M ethanoic acid separately in two test tubes. Under the same conditions, identical pieces of pure magnesium ribbon were added to each test tube, and the volume of hydrogen gas produced was collected and recorded at regular intervals. The results of the experiment are shown in the graph below.



At the end of the experiment, no magnesium ribbon remained in the test tubes.



b. The 1.0 M hydrochloric acid used in the experiment was taken from a 500.0 mL stock solution. The stock solution was made using concentrated 5.75 M acid. Explain how the stock solution of 1.0 M acid was prepared. Include the relevant calculation in your explanation. 3 marks The ethanoic acid molecule contains four hydrogen atoms per molecule but is classified c. as a monoprotic acid. Explain why. 2 marks d. Write the balanced formula equation for the reaction that occurred between ethanoic acid and magnesium. 2 marks

#### Question 3 (10 marks)

Chromium is a metal in the first transition series of the d-block of the periodic table.

**a.** Chromium may be extracted from chromium oxide  $(Cr_2O_3)$ . After the oxide is dissolved in hydrochloric acid to produce an aqueous solution, aluminium metal is added, and chromium metal is formed.

i.	Write the balanced formula equation for the reaction of $Cr_2O_3$ with hydrochloric acid.	2 marks
ii.	Write the balanced ionic equation for the production of chromium using the addition of aluminium.	1 mark
iii.	Explain what conclusion about the relative reactivity of chromium and aluminium can be made from this information.	1 mark

- **b.** One important use of the hard, shiny metal chromium is protecting another transition metal, iron, from corrosion. Iron is the main component of steel, which corrodes extensively when water and oxygen are present, forming rust.
  - i. How does coating steel with chromium prevent rusting? 1 mark ii. When steel pipes are placed underground, it is impractical and too expensive to coat them with chromium to prevent rusting. A method to stop steel pipes from rusting is shown in the diagram below. ground level pit with door metal block wire underground steel pipe The metal block in the diagram is commonly magnesium, zinc or aluminium. Explain why these metals are used. 2 marks The two half-equations for a chemical reaction involved in the rusting of steel are as follows.  $Fe(s) \rightarrow Fe^{2+}(aq) + 2e^{-}$ Ι Π  $O_2(g) + 2H_2O(l) + 4e^- \rightarrow 4OH^-(aq)$ i. Which of the half-equations (I or II) is the reduction reaction? 1 mark ii. Give the symbol of the oxidising agent in this reaction. 1 mark iii. Write the overall redox equation for this reaction. 1 mark

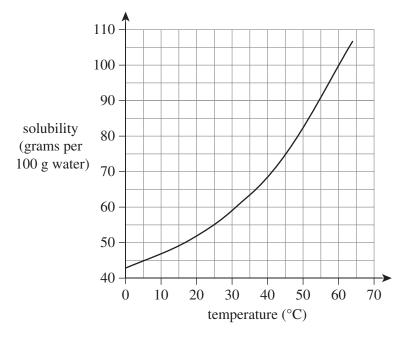
c.

#### Question 4 (12 marks)

**a.** Two solutions were used in the investigation shown in the flow chart below.

2:	5 mL of MgSO <sub>4</sub> solution 5 mL of BaCl <sub>2</sub> solution BaCl <sub>2</sub> solution beaker 1 filtered precipitate filtered	
i.	Write the ionic equation for the reaction in beaker 1.	1 mark
ii.	1 mL of MgSO <sub>4</sub> solution was added to the contents of beaker 2 and the clear solution went cloudy. Explain why this cloudiness occurred.	2 marks
iii.	A sample of the contents of beaker 3 could be analysed by atomic absorption spectroscopy (AAS). Give <b>two</b> pieces of information about the contents of beaker 3 that the AAS analysis could provide.	2 marks
iv.	The contents of beaker 3 was transferred to an evaporating basin and heated until dryness was achieved. What is likely to remain in the basin after the heating was completed?	1 mark

**b.** The solubility curve of a compound is shown below.

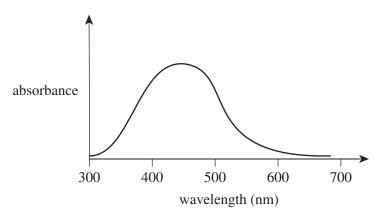


A 120 g sample of a saturated solution of the compound at 60°C was taken.

i.	Define the term 'saturated solution'.	1 mark
ii.	What is the mass of solute in the 120 g sample?	1 mark
iii.	What is the mass of water in the sample?	1 mark
iv.	If the sample was cooled to 25°C, what mass of crystals would come out of solution at this temperature?	2 marks
v.	How could the original 120 g sample be converted to an unsaturated solution without adding water to it?	1 mark

#### Question 5 (7 marks)

There are strict controls on industries discharging wastes into the environment. One industry uses a food colouring in the manufacture of certain foodstuffs, and so must store the wastewater that is contaminated with the colouring so that it can be treated before release. The absorption spectrum of the colouring compound is shown below.

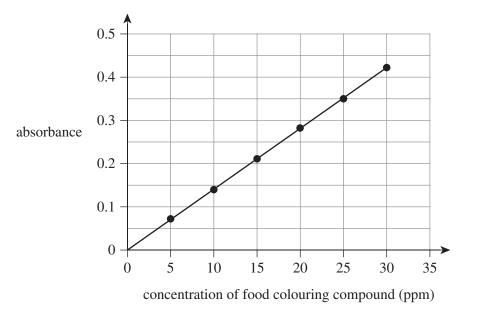


UV-visible spectroscopy is to be used to determine the concentration of the colouring in the wastewater.

- **a. i.** Based on the spectrum shown, which wavelength should be used in the analysis? 1 mark
  - ii. State one assumption that has been made in selecting the wavelength given in part a.i.

1 mark

**b.** The calibration curve shown below was constructed for the analysis.



**i.** Outline the steps needed to construct a calibration curve.

3 marks

ii. A 10.0 mL sample of the contaminated wastewater was made up to 1.0 L and the absorbance of this diluted solution was found to be 0.35.

Calculate the concentration of the food-colouring compound in the 10.0 mL sample of contaminated water in parts per million. 2 marks

#### Question 6 (6 marks)

The following list contains statements about water, its properties and its uses. There are a number of incorrect statements in the list.

- 1. The high specific heat capacity of water is mainly due to hydrogen bonding.
- 2. Pure water has a pH of 7 irrespective of the temperature of the water.
- 3. Compared to other liquids, water has a low latent heat of vaporisation.
- 4. Constantly heating ice at 0°C results in an immediate temperature increase.
- 5.  $[H_3O^+] = [OH^-]$  for all neutral solutions, regardless of the temperature.
- 6. Twenty percent of the freshwater on Earth can be used for drinking, watering crops and other similar uses.

In the table below, identify three incorrect statements, and explain why each statement is incorrect.

Incorrect statement	Why the statement is incorrect

#### END OF QUESTION AND ANSWER BOOKLET



Trial Examination 2021

# VCE Chemistry Unit 2

Written Examination

# Data Booklet

Instructions

This data booklet is provided for your reference. A question and answer booklet is provided with this data booklet.

Students are NOT permitted to bring mobile phones and/or any other unauthorised electronic devices into the examination room.

Neap<sup>®</sup> Education (Neap) Trial Exams are licensed to be photocopied or placed on the school intranet and used only within the confines of the school purchasing them, for the purpose of examining that school's students only. They may not be otherwise reproduced or distributed. The copyright of Neap Trial Exams remains with Neap. No Neap Trial Exam or any part thereof is to be issued or passed on by any person to any party inclusive of other schools, non-practising teachers, coaching colleges, tutors, parents, students, publishing agencies or websites without the express written consent of Neap.

Convright	© 2021	Nean	Education	Ptv I td
Copyright	@ 202 I	Iveap	Luucation	i ty Ltu

# **1. Periodic table of the elements**

						]		
$\overset{2}{\overset{4.0}{He}}_{helium}$								ived isotone
	$\mathbf{F}^{19.0}_{\mathrm{fluorine}}$	CL 35.5 chlorine	$\mathbf{Br}^{79.9}_{\mathrm{bronine}}$	<b>53</b> 126.9 iodine	$\mathbf{At}_{(210)}^{85}$	$\underset{(294)}{\overset{117}{Ts}}$	<b>71</b> <b>Lu</b> 175.0 utetium	103 Lr (262) lawrencium
	<b>8</b> 16.0 oxygen	<b>16</b> 32.1 sulfur	$\overset{34}{\mathbf{Se}}$	${\displaystyle \sum_{{{127.6}\atop{{127.6}\atop{{\rm{tellurium}}}}}}}$	$\stackrel{84}{P0}_{(210)}$	$\underset{(292)}{116}$	70 Yb 173.1 Ivtterbium	$\begin{array}{ c c c c c c c c c c c c c c c c c c c$
	$\mathbf{N}^{14.0}_{\mathrm{nitrogen}}$	15 <b>P</b> <sup>30.1</sup> <sup>30.1</sup>	$\mathbf{\overset{33}{\mathbf{AS}}}_{74.9}^{33}$	51 Sb <sup>121.8</sup> <sup>antimony</sup>	$\mathbf{Bi}^{209.0}_{\mathrm{bismuth}}$	$\mathop{\rm Mc}_{\scriptscriptstyle{(289)}}^{\rm 115}$	69 1 168.9 1 1168.9 1 1168.9	101 103 101 101 103 103 103 103
			32 Ge 72.6 germanium				<b>68</b> <b>ET 1</b> 167.3 10 thun thul	00 1 57) inum menda kers indicate
		_	$\overset{31}{\mathbf{Ga}}_{\mathrm{gallium}}$					9 100 S Fm 2) fermium
		a			$\overset{80}{Hg}_{^{200.6}}$		y Ho 5 164.9 5 ium homium	f 99 10 (252) 10 (252) 10 (252) 10 (252)
					79 Au 197.0 r		DV 0 0 0 0 0 0 0 0 0 0 0 0 0 0 0 0 0 0 0	<b>Cf</b> Cf Cf Cf Cf Cf Cf Cf Cf Cf Cf Cf Cf Cf
			28 58.7 Dickel		$\mathbf{Pt}^{195.1}_{195.1}$	DS DS 271) stadtium roer	65 158.9 um terbium	BK berkelium
	element			_	<b>17</b> <b>192.2</b> 192.2 pla	8	$\mathbf{Gd}_{157.3}$	<b>96</b> C <b>m</b> <sup>(247)</sup> <sup>(247)</sup>
	symbol of element name of elecment						63 Eu 152.0 europium	95 Am (243) americium
	79 Au <sup>197.0</sup> n		55.8 9 9 9 1 1 1 1 1 1 1 1 1 1 1 1 1 1 1 1		<b>e OS 190.2</b> In osmium		62 Sm 150.4 samarium	$\Pr_{plutonium}^{94}$
					75 86.2 an rhenium		$\mathop{Pm}_{(145)}^{61}$	$\overset{93}{\overset{1}{Np}}_{neptunium}$
	atomic number relative atomic mass				74 183.8 n tungsten		$\overset{60}{\overset{144.2}{\overset{144.2}{\overset{1}{\overset{1}{\overset{1}{\overset{1}{\overset{1}{\overset{1}{\overset{1}{$	<b>92</b> <b>U</b> uranium
	relati				$T_{180.9}^{73}$		59 Pr 140.9 praseodymium	91 Pa 231.0 protactinium
			$\mathbf{T}^{47.9}_{\text{titanium}}$	${{\mathbf{Zr}}_{91.2}^{40}}$	$\underset{hafnium}{\overset{72}{Hf}}$	5	58 Cerium	90 Th 232.0 thorium
		1	~ ~	$\mathbf{Y}_{\mathrm{g}_{\mathrm{S},9}^{\mathrm{88.9}}}^{\mathrm{39}}$	la	<b>89–103</b> actinoids	${{{{\bf 57}}\atop{{{\bf La}}}}}_{138.9}$	$\mathop{\mathbf{AC}}_{(227)}^{89}$
	$\mathop{Be}_{9.0}^{4}$	$\overset{12}{\overset{24.3}{Mg}}_{\text{magnesium}}$	$\overset{20}{Ca}$	38 Sr <sup>87.6</sup> strontium	<b>56</b> <b>Ba</b> <sup>137.3</sup> <sup>barium</sup>	$\underset{\rm radium}{\overset{88}{Ra}}$	la	
H 1.0 hydrogen	$\overset{3}{\overset{6.9}{\overset{6.9}{\overset{1}{\overset{1}{\overset{1}{\overset{1}{\overset{1}{\overset{1}{\overset{1}{$	11 23.0 sodium	$\overset{19}{\mathrm{K}}_{39.1}$	${}^{37}_{Rb}$	$\overset{55}{\mathbf{CS}}$	$\mathop{Fr}\limits_{(223)}^{87}$		

#### 2. Electrochemical series

Reaction	Standard electrode potential $(E^0)$ in volts at 25°C
$F_2(g) + 2e^- \rightleftharpoons 2F^-(aq)$	+2.87
$H_2O_2(aq) + 2H^+(aq) + 2e^- \rightleftharpoons 2H_2O(l)$	+1.77
$\operatorname{Au}^+(\operatorname{aq}) + \operatorname{e}^- \rightleftharpoons \operatorname{Au}(s)$	+1.68
$Cl_2(g) + 2e^- \rightleftharpoons 2Cl^-(aq)$	+1.36
$O_2(g) + 4H^+(aq) + 4e^- \rightleftharpoons 2H_2O(l)$	+1.23
$Br_2(l) + 2e^- \rightleftharpoons 2Br^-(aq)$	+1.09
$Ag^{+}(aq) + e^{-} \rightleftharpoons Ag(s)$	+0.80
$Fe^{3+}(aq) + e^{-} \rightleftharpoons Fe^{2+}(aq)$	+0.77
$O_2(g) + 2H^+(aq) + 2e^- \rightleftharpoons H_2O_2(aq)$	+0.68
$I_2(s) + 2e^- \rightleftharpoons 2I^-(aq)$	+0.54
$O_2(g) + 2H_2O(l) + 4e^- \rightleftharpoons 4OH^-(aq)$	+0.40
$Cu^{2+}(aq) + 2e^{-} \rightleftharpoons Cu(s)$	+0.34
$\operatorname{Sn}^{4+}(\operatorname{aq}) + 2e^{-} \rightleftharpoons \operatorname{Sn}^{2+}(\operatorname{aq})$	+0.15
$S(s) + 2H^{+}(aq) + 2e^{-} \rightleftharpoons H_2S(g)$	+0.14
$2\text{H}^+(\text{aq}) + 2e^- \rightleftharpoons \text{H}_2(g)$	0.00
$Pb^{2+}(aq) + 2e^{-} \rightleftharpoons Pb(s)$	- 0.13
$\operatorname{Sn}^{2+}(\operatorname{aq}) + 2e^{-} \rightleftharpoons \operatorname{Sn}(s)$	- 0.14
$Ni^{2+}(aq) + 2e^{-} \rightleftharpoons Ni(s)$	- 0.25
$\operatorname{Co}^{2+}(\operatorname{aq}) + 2e^{-} \rightleftharpoons \operatorname{Co}(s)$	- 0.28
$Cd^{2+}(aq) + 2e^{-} \rightleftharpoons Cd(s)$	- 0.40
$Fe^{2+}(aq) + 2e^{-} \rightleftharpoons Fe(s)$	- 0.44
$Zn^{2+}(aq) + 2e^{-} \rightleftharpoons Zn(s)$	- 0.76
$2H_2O(1) + 2e^- \rightleftharpoons H_2(g) + 2OH^-(aq)$	- 0.83
$Mn^{2+}(aq) + 2e^{-} \rightleftharpoons Mn(s)$	-1.18
$Al^{3+}(aq) + 3e^{-} \rightleftharpoons Al(s)$	-1.66
$Mg^{2+}(aq) + 2e^{-} \rightleftharpoons Mg(s)$	-2.37
$Na^+(aq) + e^- \rightleftharpoons Na(s)$	-2.71
$Ca^{2+}(aq) + 2e^{-} \rightleftharpoons Ca(s)$	-2.87
$K^+(aq) + e^- \rightleftharpoons K(s)$	-2.93
$\text{Li}^+(aq) + e^- \rightleftharpoons \text{Li}(s)$	-3.04

### 3. Chemical relationships

Name	Formula
number of moles of a substance	$n = \frac{m}{M};  n = cV$

#### 4. Physical constants and standard values

Name	Symbol	Value
Avogadro constant	$N_{\rm A}$ or L	$6.02 \times 10^{23} \text{ mol}^{-1}$
specific heat capacity of water	С	$4.18 \text{ kJ kg}^{-1} \text{ K}^{-1}$ or $4.18 \text{ J g}^{-1} \text{ K}^{-1}$
density of water at 25°C	d	997 kg m <sup><math>-3</math></sup> or 0.997 g mL <sup><math>-1</math></sup>
ionic product for water	K <sub>W</sub>	$1.00 \times 10^{-14} \text{ mol}^2 \text{ L}^{-2}$ at 298 K (self-ionisation constant)

#### **5.** Unit conversions

Measured value	Conversion
1 litre (L)	$1 \text{ dm}^3 \text{ or } 1 \times 10^{-3} \text{ m}^3 \text{ or } 1 \times 10^3 \text{ cm}^3 \text{ or } 1 \times 10^3 \text{ mL}$

#### 6. Metric (including SI) prefixes

Metric (including SI) prefixes	Scientific notation	Multiplying factor	
giga (G)	10 <sup>9</sup>	1 000 000 000	
mega (M)	10 <sup>6</sup>	1 000 000	
kilo (k)	$10^{3}$	1000	
deci (d)	10 <sup>-1</sup>	0.1	
centi (c)	10 <sup>-2</sup>	0.01	
milli (m)	$10^{-3}$	0.001	
micro ( $\mu$ )	10 <sup>-6</sup>	0.000001	
nano (n)	10 <sup>-9</sup>	0.000000001	
pico (p)	10 <sup>-12</sup>	0.00000000001	

Name	pH range	Colour change from lower pH to higher pH in range
thymol blue (1st change)	1.2–2.8	$red \rightarrow yellow$
methyl orange	3.1-4.4	$red \rightarrow yellow$
bromophenol blue	3.0-4.6	yellow $\rightarrow$ blue
methyl red	4.4–6.2	$red \rightarrow yellow$
bromothymol blue	6.0–7.6	yellow $\rightarrow$ blue
phenol red	6.8–8.4	yellow $\rightarrow$ red
thymol blue (2nd change)	8.0–9.6	yellow $\rightarrow$ blue
phenolphthalein	8.3–10.0	$colourless \rightarrow pink$

#### 7. Acid–base indicators

### 8. Representations of organic molecules

The following table shows different representations of organic molecules, using butanoic acid as an example.

Formula	Representation
molecular formula	C <sub>4</sub> H <sub>8</sub> O <sub>2</sub>
structural formula	$\begin{array}{cccc} H & H & H \\ H & -C & -C & -C & -C \\ H & H & H \\ H & H & H \end{array} \xrightarrow{O} - H$
semi-structural (condensed) formula	CH <sub>3</sub> CH <sub>2</sub> CH <sub>2</sub> COOH or CH <sub>3</sub> (CH <sub>2</sub> ) <sub>2</sub> COOH
skeletal structure	О Н

#### 9. A solubility table

High solubility	Low solubility
<ul> <li>Compounds containing the following ions are soluble in water.</li> <li>Na<sup>+</sup>, K<sup>+</sup>, NH<sub>4</sub><sup>+</sup>, NO<sub>3</sub><sup>-</sup>, CH<sub>3</sub>COO<sup>-</sup></li> <li>Cl<sup>-</sup>, Br<sup>-</sup>, l<sup>-</sup> (unless combined with Ag<sup>+</sup> or Pb<sup>2+</sup>)</li> <li>SO<sub>4</sub><sup>2-</sup> (however PbSO<sub>4</sub> and BaSO<sub>4</sub> are not soluble, Ag<sub>2</sub>SO<sub>4</sub> and CaSO<sub>4</sub> are slightly soluble)</li> </ul>	<ul> <li>Compounds containing the following ions are generally insoluble, unless combined with Na<sup>+</sup>, K<sup>+</sup> or NH<sub>4</sub><sup>+</sup>.</li> <li>CO<sub>3</sub><sup>2-</sup>, PO<sub>4</sub><sup>3-</sup>, S<sup>2-</sup></li> <li>OH<sup>-</sup> (Ba(OH)<sub>2</sub> and Sr(OH)<sub>2</sub> are soluble, Ca(OH)<sub>2</sub> is slightly soluble)</li> </ul>

#### END OF DATA BOOKLET



**Trial Examination 2021** 

# **VCE Chemistry Unit 2**

Written Examination

# **Multiple-choice Answer Sheet**

Student's Name: \_\_\_\_\_

Teacher's Name:

#### Instructions

Use a **pencil** for **all** entries. If you make a mistake, **erase** the incorrect answer – **do not** cross it out. Marks will **not** be deducted for incorrect answers.

No mark will be given if more than one answer is completed for any question.

All answers must be completed like this example:

AB	C D
----	-----

# Use pencil only

1	Α	В	С	D
2	Α	В	С	D
3	Α	В	С	D
4	Α	В	С	D
5	Α	В	С	D
6	Α	В	С	D
7	Α	В	С	D
8	Α	В	С	D
9	Α	В	С	D
10	Α	В	С	D

11	Α	В	С	D
12	Α	В	С	D
13	Α	В	С	D
14	Α	В	С	D
15	Α	В	С	D
16	Α	В	С	D
17	Α	В	С	D
18	Α	В	С	D
19	Α	В	С	D
20	Α	В	С	D

Neap<sup>®</sup> Education (Neap) Trial Exams are licensed to be photocopied or placed on the school intranet and used only within the confines of the school purchasing them, for the purpose of examining that school's students only. They may not be otherwise reproduced or distributed. The copyright of Neap Trial Exams remains with Neap. No Neap Trial Exam or any part thereof is to be issued or passed on by any person to any party inclusive of other schools, non-practising teachers, coaching colleges, tutors, parents, students, publishing agencies or websites without the express written consent of Neap.