

FURTHER MATHEMATICS TRIAL EXAMINATION 2 SOLUTIONS 2005

Section A - Core - solutions

Question 1

a.	Using a calculator and 1-Var stats, the mean = 47.2 .	
	and the standard deviation = 4.2 (correct to one decimal place). (1 mark)	
	(1 mark)	
b.	Again, using a calculator and 1-Var stats, $Q_1 = 44$ and $Q_3 = 50$, so the interquartile range is 6.	
	(1 mark)	
c.	The independent variable is <i>x</i> , the number of hours a week of physical activity engaged in by students since it is reasonable to assume that the weight of a student some degree depends on this. Also the physical activity per week is located on the horizontal axis of the scatterplot.	
	(1 mark)	
d.	For a least squares regression line to be calculated, it has been assumed (by looking at the scatterplot) that the relationship between the number of hours of physical activity that a student engages in and their weight is linear.	
	(1 mark)	
e.	Use a calculator to generate these values. The equation of the least squares regression line is given by	
	weight = $57 \cdot 24 - 1 \cdot 17 \times$ number of hours of physical activity a week (2 marks)	
f.	The coefficient of determination is given by $r^2 = 0.908382$ So 91% of the variation in the weight of these students can be explained by the number of hours a week that they engage in physical activity. (1 mark)	
g.	For Student A, the number of hours of physical activity engaged in a week is 7. According to the least squares regression line weight = $57 \cdot 24 - 1 \cdot 17 \times$ number of hours of physical activity a week	
	$= 57 \cdot 24 - 1 \cdot 17 \times 7$	
	$= 49 \cdot 05$ The actual weight of Student A is 50. So Student A's weight is underestimated by 0.95kg.	
	(1 mark) (Full marks if using incorrectly calculated least squares regression line.)	

a.

	boys	girls
More than 12 hours a week	$\left(\frac{17}{23} \times \frac{100}{1}\right)\% = 73 \cdot 91\%$	$\left(\frac{10}{22} \times \frac{100}{1}\right)\% = 45.45\%$
Less than 12 hours a week	$\left(\frac{6}{23} \times \frac{100}{1}\right)\% = 26.09\%$	$\left(\frac{12}{22} \times \frac{100}{1}\right)\% = 54.55\%$

(2 marks)

b. By percentaging the table using column percentages, the two categories of students we are comparing are boys and girls.

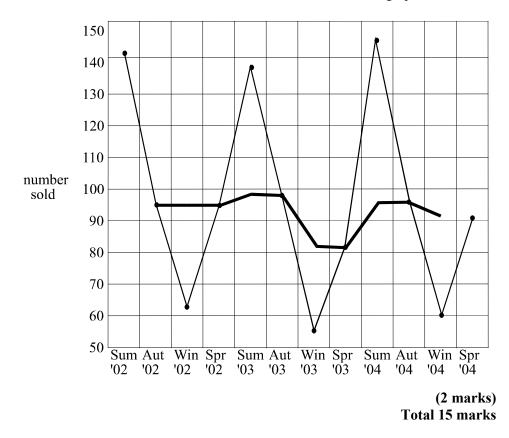
(1 mark)

Question 3

a. The data can be described as seasonal.

(1 mark)

b. The three median smoothed line is shown as the thicker line on the graph below.



Module 1: Number patterns and applications

Question 1

- **a.** $t_1 = 6 \cdot 2, t_2 = 7 \cdot 4$ and $t_3 = 8 \cdot 6$ There is a common difference of 1.2. So the distance from the movie screen to the back of the fourth row of seats is $8 \cdot 6m + 1 \cdot 2m = 9 \cdot 8m$.
- **b.** $t_2 t_1 = 7 \cdot 4 6 \cdot 2$ or $t_3 t_2 = 8 \cdot 6 7 \cdot 4$ = $1 \cdot 2m$ = $1 \cdot 2m$ (1 mark)
- **c.** Since there is a common difference between each of $t_1, t_2, t_3...$ the sequence is arithmetic. (1 mark)
- **d.** <u>Method 1</u>

Since we have an arithmetic sequence with $a = 6 \cdot 2$ and $d = 1 \cdot 2$, $t_n = a + (n-1)d$

becomes $t_n = 6 \cdot 2 + (n-1) \times 1 \cdot 2$

$$= 6 \cdot 2 + 1 \cdot 2n - 1 \cdot 2$$

So $t_n = 1 \cdot 2n + 5$

If
$$t_n = 45 \cdot 8$$
, we have

$$45 \cdot 8 = 1 \cdot 2n + 5$$
$$40 \cdot 8 = 1 \cdot 2n$$
$$n = \frac{40 \cdot 8}{1 \cdot 2}$$
$$= 34$$

There are 34 rows of seats in the movie theatre.

Method 2

Using a graphics calculator generate the sequence beginning with 6.2 and continue to add 1.2.

(1 mark)

(1 mark)

(1 mark)

(1 mark)

Start counting each term that you generate so that 6.2 is the first term and every 1.2 that you generate creates the next term and so on until you reach 45.8. It is the 34^{th} term.

There are 34 rows of seats in the movie theatre.

(1 mark)

e. We know that the sequence is arithmetic so that the required difference equation will be of the form

$$t_{n+1} = t_n + c$$
 where $t_1 = 6 \cdot 2$

We know that the amount added on to each term is $1 \cdot 2$. So $c = 1 \cdot 2$.

So the required difference equation is

$$t_{n+1} = t_n + 1 \cdot 2$$
 where $t_1 = 6 \cdot 2$

(1 mark)

3

a. <u>Method 1</u>

If there were 6% less people at the second session, we can say that this is the same as 94% of 250.

So, $t_n = 250(0 \cdot 94)^{n-1}$ since we have a geometric sequence $t_2 = 250 \times 0.94^1$ = 235

Method 2

6% of $250 = \frac{6}{100} \times 250$ = 15 There were 250 - 15 = 235 people at the second session.

(1 mark)

(1 mark)

Method 3

Use a calculator to generate the sequence by multiplying 250 by 0.94 each time. The second term is 235.

(1 mark)

b. Method 1

c.

From part a., $t_n = 250(0 \cdot 94)^{n-1}$ $t_5 = 250(0 \cdot 94)^4$ $= 195 \cdot 18...$

There were 195 (to the nearest whole number) people at the fifth session.

(1 mark)

<u>Method 2</u> Use a calculator to generate the sequence by multiplying by 0.94 each time. The fifth term is 195.18... There were 195 (to the nearest whole number) at the fifth session.

(1 mark)

We have a geometric sequence so, $S_n = \frac{a(1-r^n)}{1-r}$ (1 mark) $S_{50} = \frac{250(1-0.94^{50})}{1-0.94}$ = 3977.78There were 3978 people in total.

d. <u>Method 1</u>

Use a calculator to generate the sequence and count the terms. (1 mark) At the 28th session, the number of people attending would first drop below 50.

(1 mark)

<u>Method 2</u> We have a geometric sequence so

$$t_{n} = 250(0 \cdot 94)^{n-1}$$

$$50 = 250(0 \cdot 94)^{n-1}$$

$$\frac{50}{250} = 0 \cdot 94^{n-1}$$

$$0 \cdot 2 = 0 \cdot 94^{n-1}$$

$$\log_{10}(0 \cdot 2) = \log_{10}(0 \cdot 94^{n-1})$$

$$\log_{10}(0 \cdot 2) = (n-1)\log_{10}(0 \cdot 94)$$

$$n-1 = \frac{\log_{10}(0 \cdot 2)}{\log_{10}(0 \cdot 94)}$$

$$n = 1 + \frac{\log_{10}(0 \cdot 2)}{\log_{10}(0 \cdot 94)}$$

$$= 27 \cdot 010...$$
(1 mark)

So the first time that the number of people attending dropped below 50 was at the 28^{th} session.

(1 mark)

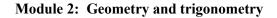
Question 3

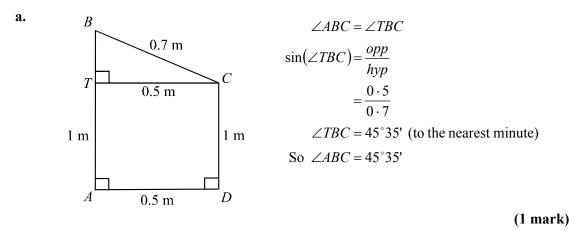
a. $P_n = 2P_{n-1} - 50$ where $P_2 = 116$ So, $P_2 = 2P_1 - 50$ Since $P_2 = 116$, $2P_1 - 50 = 116$ $2P_1 = 166$ $P_1 = 83$

So 83 people attended the first session in Theatre B.

(1 mark)

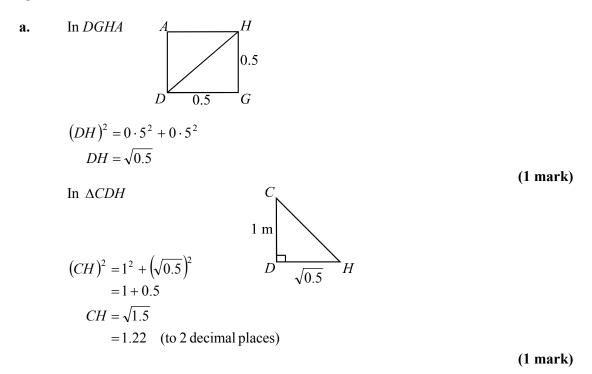
b. In theatre A, the first five sessions had $250 + 235 + 220 \cdot 9 + 207 \cdot 646 + 195 \cdot 18724 = 1108 \cdot 73...$ There were 1109 people at the first 5 sessions in Theatre A (to the nearest whole number). In theatre B, the first five sessions had 83 + 116 + 182 + 314 + 578 = 1273 people in attendance. (1 mark) So, Theatre B had 1273 - 1109 = 164 more people in attendance on the first day. (1 mark) Total 15 marks





b. In
$$\triangle BCT$$
,
 $(BT)^2 = 0 \cdot 7^2 - 0 \cdot 5^2$ (Pythagoras)
 $BT = \sqrt{0 \cdot 24}$
 $BT = 0 \cdot 489897...$
So $AB = 1 + 0 \cdot 489897...$
 $= 1 \cdot 49m$ (correct to 2 decimal places)

Question 2

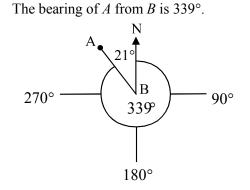


b. Area of base of actual bin $= 0.5 \text{m} \times 0.5 \text{m}$ $= 0.25 \text{m}^2$ Area of base on scale diagram $= 1 \text{cm}^2$ $= 1 \text{cm} \times 1 \text{cm}$ $= 0.01 \text{m} \times 0.01 \text{m}$ $= 0.0001 \text{m}^2$ Now $\frac{0.25}{0.0001} = 2500$. Since we are dealing with area we need to take the root of this. Now $\sqrt{2500} = 50$. The scale used is 1:50. (1 mark)

(1 mark)

Question 3

a.



(1 mark)

b.

 $c^{2} = a^{2} + b^{2} - 2ab \cos C$ $(AB)^{2} = 128^{2} + 156^{2} - 2 \times 128 \times 156 \cos 42^{\circ}$ $(AB)^{2} = 11\ 041.76...$ AB = 105m(to the nearest metre)
(1 mark)
(1 mark)

c. Using the sine rule

$$\frac{\sin(\angle BAC)}{156} = \frac{\sin 42^{\circ}}{105}$$
(1 mark)
 $\sin(\angle BAC) = 0.9941...$
 $\angle BAC = 83^{\circ}48'$ (to the nearest minute)
d. Area $= \frac{1}{2}bc \sin A$
 $= \frac{1}{2} \times 128 \times 156 \sin 42^{\circ}$

 $= 6680 \cdot 59....$ Area is 6681m^2 .(to the nearest square metre) (1 mark)

a.
$$MN = 60 + 70 + 47 + 89 + 72$$

 $= 338m$
The distance from the east to the west boundary $= 163 + 187$
 $= 350m$
Area of park = length × width
 $= 338 \times 350$
 $= 118300m^2$
(1 mark)

b. In
$$\triangle ORS$$
,
 $OR^2 = 117^2 + 23^2$
 $= 119 \cdot 23...$
So $OR = 119m$ (to the nearest metre)
 $R = 23 S = 140$ (1 mark)

Total 15 marks

Module 3: Graphs and relations.

Question 1

a. Three weeks after it opened, the gym had 50 12-month memberships.

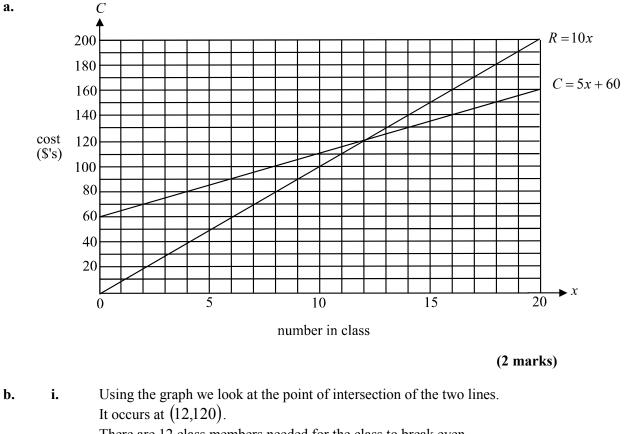
b. During the 11^{th} week there were 100 - 80 = 20 12-month memberships taken out. (1 mark)

c. The greatest number of 12-month memberships taken out were taken out in the first week since the graph is steepest during that first week.

(1 mark)

(1 mark)

Question 2



There are 12 class members needed for the class to break even.

(1 mark)

R = 10x C = 5x + 60At break-even point, R = C. So 10x = 5x + 60 (1 mark) 5x = 60 x = 12So there are 12 class members needed for the class to break even.

(1 mark)

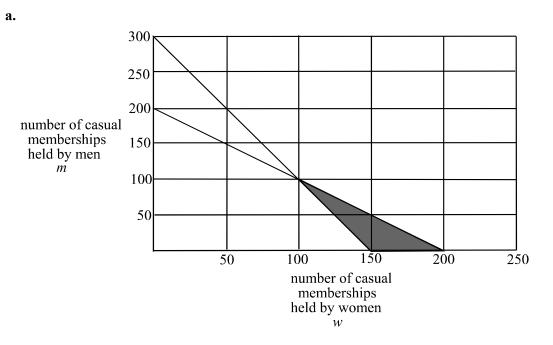
ii.

c.

When
$$x = 15$$
, $R = 10 \times 15$
= \$150
When $x = 15$, $C = 5 \times 15 + 60$
= \$135
Profit = Revenue - Costs (1 mark)
= \$150 - \$135
= \$15

(1 mark)

Question 3



The feasible region is shaded on the diagram above.

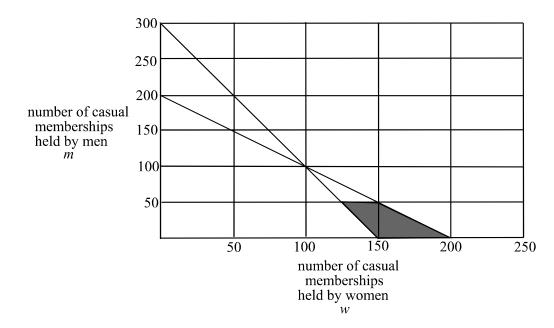
(1 mark)

b. P = 2w + 3mFrom the diagram, the corner points of the feasible region occur at (150,0), (100,100), and (200,0).

(1 mark)

At (150,0) $P = 2 \times 150 + 3 \times 0$ = 300At (100,100) $P = 2 \times 100 + 3 \times 100$ = 500At (200,0) $P = 2 \times 200 + 3 \times 0$ = 400

The maximum profit that can be achieved is \$500.



This new constraint of $m \le 50$ introduces 2 new corner points on the feasible region and eliminates the corner point (100,100) that we used to obtain the maximum profit. Now,

m = 50, into m + w = 200gives 50 + w = 200w = 150

c.

So (150,50) is one of the two new corner points. Also m = 50 into m + 2w = 300

gives
$$50 + 2w = 300$$

 $2w = 250$
 $w = 125$

So (125,50) is the other new corner point.

Since P = 2w + 3m, At (150,50) $P = 2 \times 150 + 3 \times 50$ = 450At (125,50) $P = 2 \times 125 + 3 \times 50$ = 250 + 150 = 400From part b. At (150,0) P = 300At (200,0) P = 400The maximum profit that can now be made is \$450. (1 mark)

(1 mark) Total 15 marks

Module 4: Business-related mathematics

Question 1

a.	i.	The amount withdrawn on 15 July 2005 was \$14716 • 62 - \$14391 • 62 = \$325
		(1 mark)
	ii.	The amount deposited on 31 July 2005 was $14453 \cdot 12 - 14273 \cdot 12 = 180$. (1 mark)

b. The minimum monthly balance for July was \$14 273.12. The annual interest rate was 2.4% per annum or $2.4\% \div 12 = 0.2\%$ per month. Now 0.2% of \$14273.12

$$= \frac{0 \cdot 2}{100} \times 14273 \cdot 12$$
$$= 28 \cdot 55$$

So \$28.55 was received in interest.

(1 mark)

Question 2

a.
$$A = PR^{n}$$

 $= 40\,000 \times 1 \cdot 016^{12}$
 $= 48\,393 \cdot 22$
(1 mark)
 $R = 1 + \frac{r}{100}$
 $= 1 + \frac{6 \cdot 4 \div 4}{100}$
 $= 1 + \frac{1 \cdot 6}{100}$
 $= 1 \cdot 016$

(1 mark)

b. <u>Method 1</u> – trial and error $A = PR^n$ from part a. So $100\,000 = 40\,000 \times 1 \cdot 106^n$ $2 \cdot 5 = 1 \cdot 016^n$

> (1 mark) For n = 50, $1 \cdot 016^{50} = 2 \cdot 211...$ too low For n = 60, $1 \cdot 016^{60} = 2 \cdot 59...$ too high For n = 55, $1 \cdot 016^{55} = 2 \cdot 39...$ too low For n = 57, $1 \cdot 016^{57} = 2 \cdot 47...$ too low For n = 58, $1 \cdot 016^{58} = 2 \cdot 51...$ just too high So Micaela must wait 58 quarters; to the nearest quarter, for the amount in the account to be at least \$100 000.

(from part a.)

(1 mark)

So during the 58th quarter there will be \$100 000 in the account. It therefore takes 58 quarters or 14.5 years to have at least \$100 000 in the account.

(1 mark)

Question 3

 $\frac{\text{Method } 2}{2 \cdot 5} = 1 \cdot 016^n$

 $log_{10}(2 \cdot 5) = log_{10}(1 \cdot 016^{n})$ $log_{10}(2 \cdot 5) = n log_{10}(1 \cdot 016)$

 $n = \frac{\log_{10}(2 \cdot 5)}{\log_{10}(1 \cdot 016)}$

 $= 57 \cdot 725$

i. $10\% \text{ of } \$24\,000 = \$2\,400$ The equipment depreciates at $\$2\,400$ per year for 5 years. So $\$24\,000 - 5 \times \$2\,400$ $= \$12\,000$

(1 mark)

ii.
$$V = P \left(1 - \frac{r}{100} \right)^n$$

= $24\,000 \left(1 - \frac{20}{100} \right)^5$ (1 mark)
= $\$7\,864 \cdot 32$

(1 mark)

Question 4

a. The loan is to be paid off in 12 years. To calculate Q; the monthly repayment, A = 0, i.e. the amount owing is zero when $n = 12 \times 12$, that is, after 144 quarters or 12 years. So n = 144.

Also, $R = 1 + \frac{r}{100}$

Now the interest rate per year is 9% which is $(9 \div 12)\% = 0.75\%$ per period; that is per month.

So
$$R = 1 + \frac{0.75}{100}$$

= 1.0075

b.

$$A = PR^{n} - \frac{Q(R^{n} - 1)}{R - 1}$$

$$0 = 120\,000 \times 1 \cdot 0075^{144} - \frac{Q(1 \cdot 0075^{144} - 1)}{0 \cdot 0075}$$

$$\frac{Q(1.0075^{144} - 1)}{0.0075} = 120\,000 \times 1.0075^{144}$$

$$257 \cdot 71156Q = 351940 \cdot 4128$$

$$Q = \$1365 \cdot 64$$

(1 mark)

c.

$$A = PR^{n} - \frac{Q(R^{n} - 1)}{R - 1}$$

$$A = 120\,000 \times 1 \cdot 0075^{96} - \frac{1365 \cdot 64(1 \cdot 0075^{96} - 1)}{0 \cdot 0075}$$

$$= 54\,877 \cdot 38$$
After 8 years, Micaela still owes \$54 877.38. (1 mark)

d. Over 12 years, Micaela pays \$1 365.64 per month. In total she pays \$196 652.16. The loan was for \$120 000. So Micaela pays $$196 652 \cdot 16 - $120 000 = $76 652 \cdot 16$ in interest on this loan.

(1 mark) Total 15 marks

Module 5: Networks and business mathematics

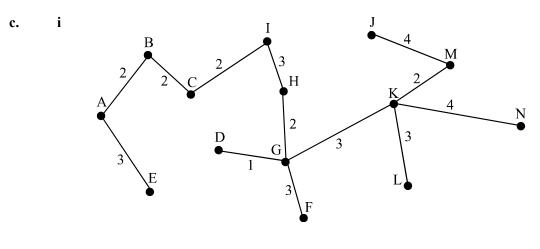
Question 1

a. The shortest length of cabling runs through workstations *A*, *D*, *G*, *K* and *N* and is a total of 12m.

(1 mark)

b. The network does not contain an Euler circuit. An Euler circuit only exists if each vertex in the network is of an even degree. Vertex or workstation *B* for example has an odd degree of 3 as does *E*, *F* and so on.

(1 mark)



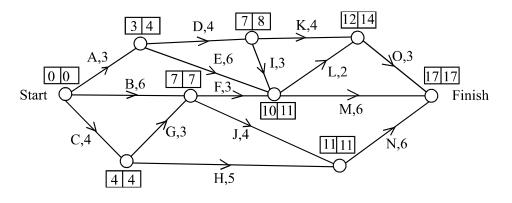
(2 marks)

ii.
$$3+2+2+2+3+2+1+3+3+3+2+4+4 = 34m$$
.

(1 mark)

Question 2

a. Immediate predecessors of activity *M* were *E*, *F* and *I*. (1 mark) On the network below on each node are two numbers.



The first is the earliest start time and the second is the latest start time. The earliest start time for activity F was 7 days. (1 mark) The latest start time for activity K was 10 days.

b. The critical path is *C*, *G*, *J*, *N*.

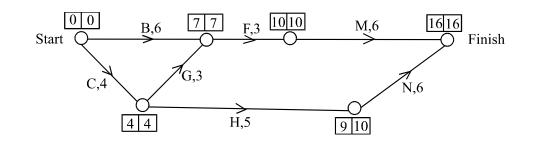
e.

- **c.** Minimum time required to complete the project is 17 days.
- **d.** Slack or float time for activity *K* is 14 (4 + 7) = 3 days.

(1 mark)

(1 mark)

(1 mark)



The critical path is C, G, F, M.

f. i. Cut 1 day from activity G and 1 day from activity M. It is pointless to reduce activity B since it is not on the critical path and even if it is reduced by 2 days, activities C and G still take 6 days after G is reduced by 1. Similarly it is pointless to reduce activity N by 1 day since it is not on the critical path and activity M can be reduced by only 1 and it is on the critical path.

The maximum number of days that can be cut is 2.

(1 mark)

(1 mark)

(1 mark)

ii. The lowest cost to achieve this is 400 + 100 = 500.

(1 mark) Total 15 marks