2009 VCE Further Mathematics Trial Examination 1



Kilbaha Multimedia Publishing	Tel: (03) 9817 5374
PO Box 2227	Fax: (03) 9817 4334
Kew Vic 3101	kilbaha@gmail.com
Australia	http://kilbaha.googlepages.com

© Kilbaha Multimedia Publishing 2009 ABN 47 065 111 373

IMPORTANT COPYRIGHT NOTICE

- This material is copyright. Subject to statutory exception and to the provisions of the relevant collective licensing agreements, no reproduction of any part may take place without the written permission of Kilbaha Pty Ltd.
- The contents of this work are copyrighted. Unauthorised copying of any part of this work is illegal and detrimental to the interests of the author.
- For authorised copying within Australia please check that your institution has a licence from Copyright Agency Limited. This permits the copying of small parts of the material, in limited quantities, within the conditions set out in the licence.
- Teachers and students are reminded that for the purposes of school requirements and external assessments, students must submit work that is clearly their own.
- Schools which purchase a licence to use this material may distribute this electronic file to the students at the school for their exclusive use. This distribution can be done either on an Intranet Server or on media for the use on stand-alone computers.
- Schools which purchase a licence to use this material may distribute this printed file to the students at the school for their exclusive use.

Reproduction and communication for educational purposes The Australian Copyright Act 1968 (the Act) allows a maximum of one chapter or 10% of the pages of this work, to be reproduced and/or communicated by any educational institution for its educational purposes provided that educational institution (or the body that administers it) has given a remuneration notice to Copyright Agency Limited (CAL) under the Act.

For details of the CAL licence for educational institutions contact CAL, Level 15, 233 Castlereagh Street, Sydney, NSW, 2000 Tel: (02) 9394 7600 Fax: (02) 9394 7601 Email: info@copyright.com.au

- The Word file (if supplied) is for use ONLY within the school
- It may be modified to suit the school syllabus and for teaching purposes.
- All modified versions of the file must carry this copyright notice
- Commercial use of this material is expressly prohibited

VICTORIAN CERTIFICATE OF EDUCATION 2009

FURTHER MATHEMATICS

Trial Written Examination 1 (Facts, skills and applications)

Reading time: 15 minutes Total writing time: 1 hour 30 minutes

MULTIPLE-CHOICE QUESTION BOOK

Structure of book

Section	Number of	Number of	Number of	Number of	Number of marks
	questions	questions	modules	modules to	
		to be		be	
		answered		answered	
А	13	13			13
В	54	27	6	3	27
					Total 40

• Students are permitted to bring into the exam room: pens, pencils, highlighters, erasers, sharpeners, rulers, one bound reference, one approved graphics calculator or approved CAS calculator or CAS software and, if desired, one scientific calculator. Calculator memory DOES NOT need to be cleared.

• Students are NOT permitted to bring into the examination room: blank sheets of paper and/or white out liquid/tape.

Materials supplied

- Question book of 42 pages.
- Answer sheet for multiple-choice questions.
- There is a sheet of miscellaneous formula supplied.
- Working space is provided throughout the book.

Instructions

- Detach the formula sheet from the book during reading time.
- Check that your **name and student number** as printed on your answer sheet for multiple-choice questions are correct, **and** sign your name in the space provided to verify this.
- Unless otherwise indicated, the diagrams in this book are **not** drawn to scale.

At the end of the examination

• You may keep this question book.

Students are NOT permitted to bring mobile phones and/or any other unauthorised electronic devices into the examination room.

© KILBAHA PTY LTD 2009

NAME: _____

SIGNATURE_____

Instructions

- Write your name in the space provided above.
- Write your student number in the space provided above. Sign your name.
- Use a **PENCIL** for **ALL** entries. If you make a mistake, **ERASE** it - **DO NOT** cross it out.
- Marks will **NOT** be deducted for incorrect answers.
- NO MARK will be given if more than ONE answer is completed for any question.
- All answers must be completed like **THIS** example.

А	В	С	D	Е
---	---	---	---	---

NAME: _____

STUDENT ______NUMBER

SIGNATURE_____

Instructions

- Write your name in the space provided above.
- Write your student number in the space provided above. Sign your name.
- Use a **PENCIL** for **ALL** entries. If you make a mistake, **ERASE** it - **DO NOT** cross it out.
- Marks will **NOT** be deducted for incorrect answers.
- NO MARK will be given if more than ONE answer is completed for any question.
- All answers must be completed like **THIS** example.

Α	В	С	D	Е
---	---	---	---	---

Section A

1	А	В	С	D	E
2	А	В	С	D	Е
3	А	В	С	D	Е
4	А	В	С	D	Е
5	А	В	С	D	E
6	А	В	С	D	E
7	А	В	С	D	Е
8	А	В	С	D	E
9	А	В	С	D	E
10	А	В	С	D	E
11	А	В	С	D	E
12	А	В	С	D	Е
13	А	В	С	D	Е

Please turn over ...

Section B

(Shade the boxes of the three modules selected. There are a total of six from which to choose)

Module 1	1	А	В	С	D	Е
	2	А	В	С	D	Е
Number	3	А	В	С	D	Е
patterns	4	А	В	С	D	E
	5	А	В	С	D	Е
	6	А	В	С	D	E
	7	А	В	С	D	E
	8	А	В	С	D	E
	9	А	В	С	D	Е
Module 2	1	А	В	С	D	Е
	2	А	В	С	D	Е
Geometry and	3	А	В	С	D	Е
trigonometry	4	А	В	С	D	Е
	5	А	В	С	D	Е
	6	А	В	С	D	Е
	7	А	В	С	D	Е
	8	А	В	С	D	Е
	9	А	В	С	D	Е
Module 3	1	А	В	С	D	Е
	2	А	В	С	D	Е
Graphs and	3	А	В	С	D	Е
relations	4	А	В	С	D	Е
	5	А	В	С	D	Е
	6	А	В	С	D	Е
	7	А	В	С	D	Е
	8	А	В	С	D	Е
	9	А	В	С	D	Е

Please turn over ...

Section B

(Shade the boxes of the three modules selected. There are a total of six from which to choose)

		r				
Module 4	1	A	В	С	D	E
	2	A	В	С	D	Е
Business-	3	Α	В	С	D	Е
related	4	А	В	С	D	E
mathematics	5	А	В	С	D	E
	6	А	В	С	D	E
	7	А	В	С	D	E
	8	А	В	С	D	E
	9	А	В	С	D	Е
Module 5	1	Α	В	С	D	Е
	2	А	В	С	D	Е
Networks and	3	А	В	С	D	Е
decision	4	А	В	С	D	Е
mathematics	5	Α	В	С	D	Е
	6	Α	В	С	D	Е
	7	А	В	С	D	Е
	8	А	В	С	D	Е
	9	А	В	С	D	Е
Module 6	1	Α	В	С	D	Е
	2	А	В	С	D	Е
Matrices	3	А	В	С	D	Е
	4	А	В	С	D	Е
	5	А	В	С	D	Е
	6	А	В	С	D	Е
	7	А	В	С	D	Е
	8	А	В	С	D	Е
	9	А	В	С	D	Е

Please DO NOT fold, bend or staple this form

FURTHER MATHEMATICS

Written examinations 1 and 2

FORMULA SHEET

Directions to students

Detach this formula sheet during reading time.

This formula sheet is provided for your reference.

2009 Further Mathematics Trial Examination 1

FURMATH EX 1&2

² Further Mathematics Formulas

Core: Data analysis

standardised score:	$z = \frac{x - \overline{x}}{s_x}$
least squares line:	$y = a + bx$ where $b = r \frac{s_y}{s_x}$ and $a = \overline{y} - b\overline{x}$
residual value:	residual value = actual value - predicted value
seasonal index:	seasonal index= $\frac{\text{actual figure}}{\text{deseasonalised figure}}$

Module 1: Number patterns

arithmetic series:	$a + (a + d) + \dots + (a + (n - 1)d) = \frac{n}{2}[2a + (n - 1)d] = \frac{n}{2}(a + l)$
geometric series:	$a + ar + ar^{2} + + ar^{n-1} = \frac{a(1 - r^{n})}{1 - r}, r \neq 1$
infinite geometric series:	$a + ar + ar^{2} + ar^{3} + \dots = \frac{a}{1 - r}, r < 1$

Module 2: Geometry and trigonometry

area of a triangle:	$\frac{1}{2}bc\sin A$
Heron's formula:	$A = \sqrt{s(s-a)(s-b)(s-c)} \text{ where } s = \frac{1}{2}(a+b+c)$
circumference of a circle:	$2\pi r$
area of a circle:	πr^2
volume of a sphere: surface area of a sphere:	$\frac{4}{3}\pi r^3$ $4\pi r^2$
volume of a cone: volume of a cylinder:	$\frac{1}{3}\pi r^2 h$ $\pi r^2 h$
volume of a prism:	area of base \times height
volume of a pyramid:	$\frac{1}{3}$ area of base × height

2009 Further Mathematics Trial Examination 1

FURMATH EX 1&2

3

Pythagoras' theorem:	$c^2 = a^2$	$(b^{2} + b^{2})$	
sine rule:	$\frac{a}{\sin A}$ =	$=\frac{b}{\sin B}=$	$=\frac{c}{\sin C}$

cosine rule:
$$c^2 = a^2 + b^2 - 2ab\cos C$$

Module 3: Graphs and relations

Straight line graphs

gradient (slope): $m = \frac{y_2 - y_1}{x_2 - x_1}$

equation: y = mx + c

Module 4: Business-related mathematics

simple interest:	$I - \frac{P}{P}$	r <i>T</i>
simple interest.	$I = \frac{1}{1}$	00

compound interest:	$A = PR^n$ where $R = 1 + \frac{r}{100}$

hire purchase:

effective rate of interest $\approx \frac{2n}{n+1} \times$ flat rate

annuities:
$$A = PR^n - \frac{Q(R^n - 1)}{R - 1}, \text{ where } R = 1 + \frac{r}{100}$$

Module 5: Networks and decision mathematics

Euler's formula: v + f = e + 2

Module 6: Matrices

determinant of a 2 × 2 matrix:
$$A = \begin{bmatrix} a & b \\ c & d \end{bmatrix}$$
; det $A = \begin{vmatrix} a & b \\ c & d \end{vmatrix} = ad - bc$

inverse of a 2 × 2 matrix:
$$A^{-1} = \frac{1}{\det A} \begin{bmatrix} d & -b \\ -c & a \end{bmatrix}$$
 where det $A \neq 0$

END OF FORMULA SHEET

Specific Instructions for Section A

Section A consists of 13 questions

Answer **all** questions in this section.

A correct answer scores 1 mark, an incorrect answer scores 0. No mark will be given for a question if two or more letters are shaded for that question. Marks will not be deducted for incorrect answers and you should attempt every question.

Core

The following information relates to Questions 1, 2 and 3

The shoe size of a number of students is listed in the following table.

Shoe	Frequency
Size	
4	1
5	1
6	3
7	2
8	5
9	5
10	15
11	8
12	6
13	4

Question 1

The percentage of students with a shoe size of at least a ten is

- **A.** 6%
- **B.** 33%
- **C.** 34%
- **D.** 36%
- **E.** 66%

Question 2

The mean shoe size is closest to

- A. 8.5
 B. 9
 C. 9.76
 D. 10
- **E.** 10.25

Question 3

The interquartile range is

A. 1
B. 2
C. 3
D. 4
E. 5

Question 4

A student conducted a survey to find the favourite tuck shop drink of three classes. The results are listed in the table below.

Year Level	Year 10	Year 11	Year 12	Total
Water		20	18	47
Cola	21	3		26
Milk		4		
Fruit Juice	10	25	17	52
Total	45		40	

The number of year 12 students who chose milk was

- **A.** 1
- **B.** 2
- **C.** 3
- **D.** 4
- **E.** 5

Question 5

Aisha's golf scores over a year are approximately normally distributed with a mean of 93 and a standard deviation of 3. The percentage of her scores that are less than 99 is approximately

- **A.** 92.5%
- **B.** 95%
- **C.** 97.5%
- **D.** 99.7%
- **E.** 99.85%

Question 6

The mathematics exam mark of 30 students was recorded, along with their results on an aptitude test. The following statistics were determined.

Standard deviation of aptitude test = 11.9Standard deviation of mathematics exam = 13.5Mean of aptitude test = 69.7Mean of mathematics exam = 72.2Correlation Coefficient = 0.75

The gradient of the least squares regression line that will enable exam mark to be predicted from the results of the aptitude test is closest to

- **A.** 0.13
- **B.** 0.66
- **C.** 0.72
- **D.** 0.78
- **E.** 0.85

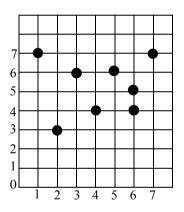
Question 7

250,000 students sat for a mathematics exam in which the results obtained were normally distributed with a mean of 52 and a standard deviation of 12. If the top 375 students were given an A grade, then the lowest mark for an A grade was

A.	75

- **B.** 76
- **C.** 80
- **D.** 88
- **E.** 92

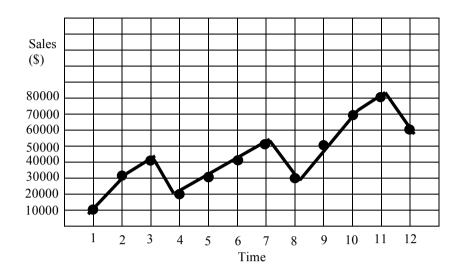
Question 8



On the above scatter plot, two points that could be used to draw a 3-median line are

- **A.** (2, 6) and (6, 5).
- **B.** (3, 6) and (6, 5).
- **C.** (2, 3) and (6, 5).
- **D.** (3, 6) and (6, 4).
- **E.** (2, 6) and (6, 4).

The following information relates to Questions 9 and 10



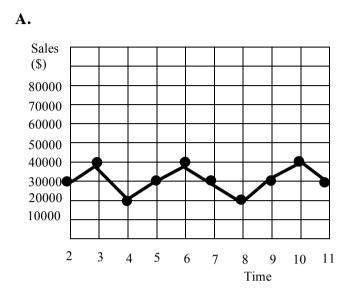
Question 9

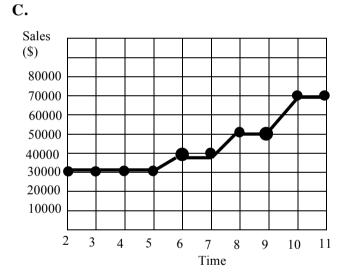
The above time series graph shows sales over three years. It is best described as showing

- A. trend only
- **B.** random variation
- **C.** seasonal variation only
- **D.** cyclical variation with trend
- **E.** seasonal variation with trend

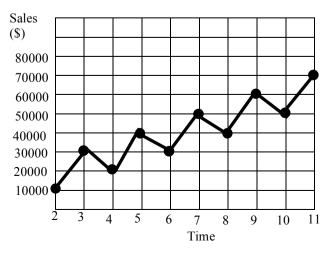
Question 10

When smoothed using 3-point median smoothing, the time series plot will look like

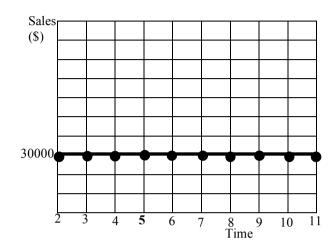




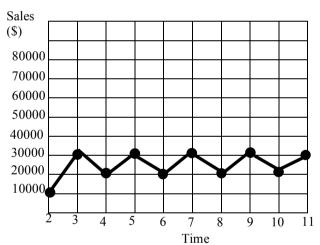








D.




Question 11

If, for a sample of students, 85% of the variation in the hours they spent doing homework can be explained by the variation in the hours they spent watching television, then which one of the following statements must be true?

- **A.** A strong positive correlation exists between the two variables.
- **B.** Pearson's correlation coefficient must be greater than 0.85
- C. The least squares regression line has a negative gradient
- **D.** The slope of the least squares regression line is 0.92
- **E.** Time spent watching television is the independent variable.

Question 12



The graph above shows the line of best fit for the results of a group of students studying both French and English. This graph predicts that

- A. for an increase of one mark in French there will be an increase of 1.125 marks in English.
- **B.** for an increase of one mark in English there will be an increase of 1.125 marks in French.
- C. students never score the same marks for French and English.
- **D.** there is a strong negative correlation between the English and French marks.
- E. for an increase of 20 marks in English there will be an increase of 10 marks in French.

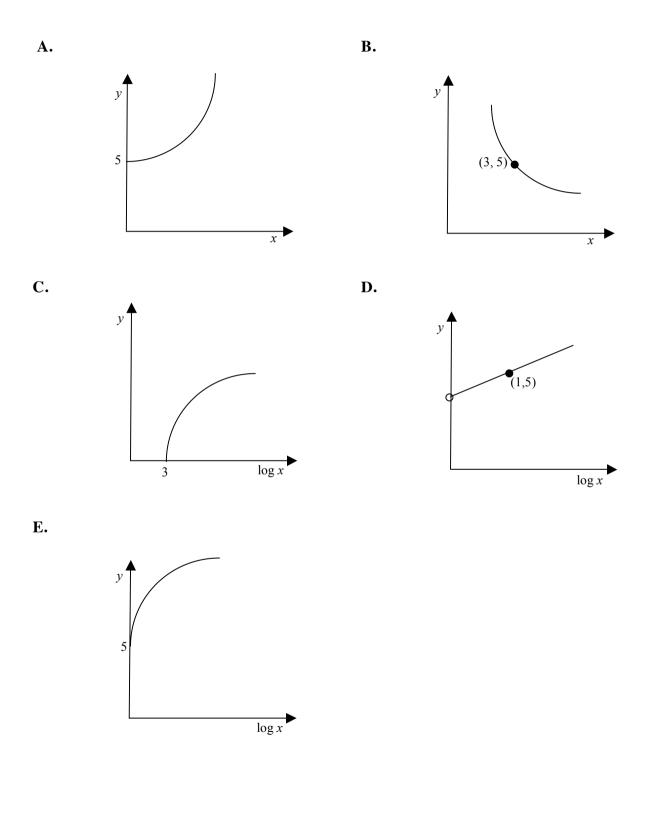
2009 Further Mathematics Trial Examination 1

Page 8

Core

Question 13

Which one of the following graphs best describes the relationship $y = 3\log x + 5$



END OF SECTION A

Page

Instructions for Section B

Select **three** modules and answer **all** questions within the modules selected, in pencil, on the answer sheet provided for multiple-choice questions. Show the modules you are answering by shading the matching boxes on your multiple-choice answer sheet. Choose the response that is **correct** for the question. A correct answer scores 1 mark, an incorrect answer scores 0. Marks will **not** be deducted for incorrect answers. No marks will be given if more than one answer is completed for any question.

Module

Module 1:	Number patterns	10
Module 2:	Geometry and trigonometry	15
Module 3:	Graphs and relations	20
Module 4:	Business-related mathematics	27
Module 5:	Networks and decision mathematics	32
Module 6:	Matrices	38

Before answering these questions you **must** shade the Number patterns box on the answer sheet for multiple-choice questions

Question 1

The difference equation for the sequence 3, 6, 12, 24,.... is

A. $t_n = 2t_{n-1}$ $t_1 = 1$

B. $t_n = 2t_{n-1}$ $t_1 = 3$

C. $t_n = t_{n-1} + 3$ $t_1 = 3$

- **D.** $t_n = t_{n-1} + 3$ $t_1 = 1$
- **E.** $t_n = 2t_{n-1} + 3$ $t_1 = 3$

Question 2

If $A_{n+1} = 0.97 A_n$ then which one of the following statements could be true?

- A. The amount in any year is equal to 97% of the amount the following year.
- **B.** The amount each year increases by 3%.
- C. The amount each year is 3% less than the amount the year before.
- **D.** The amount each year increases by 97%.
- **E.** The amount each year decreases by 97%.

Question 3

The sum of $0.3 + 0.03 + 0.003 + \dots$ is

А.	$\frac{1}{3}$
B.	$\frac{1}{30}$
C.	$\frac{1}{10}$
D.	$\frac{1}{100}$
E.	$\frac{3}{10}$

Question 4

The sum of the first fifteen terms of the sequence, 4, -8, 16, -32, 64..... is

- **A.** 43692
- **B.** -10922
- **C.** -131072
- **D.** -21844
- **E.** -43689

Question 5

Each year, the value of an article decreases by 6% of its value at the beginning of the year. If the original value was \$5,000, after how many years will the value first be less than \$2,000?

- **A.** 13
- **B.** 14
- **C.** 15
- **D.** 16
- **E.** 17

Question 6

- If $S_n = an^2 bn$, then $S_{n+1} S_n$ equals
- A. 2an 2bn a + b
- **B.** 2an 2bn + a + b
- C. 2an + a + b
- **D.** 2an + a b
- **E.** 2an + 2bn + a b

Question 7

The population of bats in a certain suburb increases by 15% per year. At the end of each year 10 bats are relocated to a new island sanctuary. If the population of bats at the beginning of the year 2005 is 2000, then in which year will the population reach 6000?

А.	2013
В.	2014
C.	2015
D.	2016
Е.	2017

Question 8

If $t_n = t_{n-1} + t_{n-2}$ where $t_1 = t_2 = 1$, then the first term to be greater than 20,000 is term

- **A.** 22
- **B.** 23
- **C.** 24
- **D.** 25
- **E.** 26

Question 9

If the sixth term of an arithmetic sequence is double the third term and the sum of the first twelve terms is 234, then the common difference is

- **A.** 2
- **B.** 3
- **C.** 4
- **D.** 5
- **E.** 6

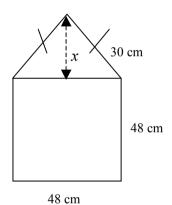
Before answering these questions you **must** shade the Geometry and trigonometry box on the answer sheet for multiple-choice questions

Question 1

An isosceles triangle *ABC* has AB = 10 and AC = 4. The perimeter of this triangle could be

- **A.** 18
- **B.** 20
- **C.** 24
- **D.** 28
- **E.** 40

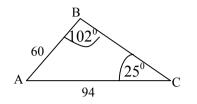
Question 2



The value of x in the above diagram is

- **A.** 9 cm.
- **B.** 12 cm.
- **C.** 18 cm.
- **D.** 24 cm.
- **E.** 78 cm.

Question 3

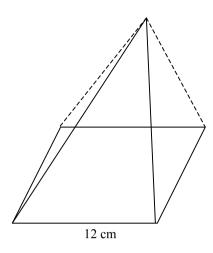


In the above triangle, the value of BC is equal to

А.	$\frac{60\sin 53^{\circ}}{\sin 25^{\circ}}$
B.	$\frac{60\sin 102^{\circ}}{\sin 25^{\circ}}$
C.	$\frac{94\sin 25^{\circ}}{\sin 102^{\circ}}$
D.	$\frac{60}{\sin 25^{\circ} \sin 53^{\circ}}$
F.	94

$$\mathbf{E.} \qquad \frac{51}{\sin 25^0 \sin 102^0}$$

Question 4



A right square pyramid has a base length of 12 cm. and a height of 16.2 cm. The angle between the sloping face and the base is closest to

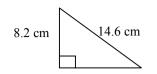
- **A.** 21[°]
- **B.** 22[°]
- **C.** 68[°]
- **D.** 69⁰
- **E.** 70°

Question 5

A map has a scale of 1:200000 What distance on the map would represent 40 km?

- **A.** 20 cm
- **B.** 2 m
- **C.** 0.5 m
- **D.** 5 m
- **E.** 50 cm

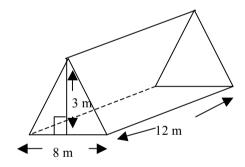
Question 6



The area of this triangle in cm² is closest to

- **A.** 12.2
- **B.** 20.4
- **C.** 49.5
- **D.** 56.2
- **E.** 59.8

Question 7



The surface area of the above triangular prism in m² is

- **A.** 96
- **B.** 180
- **C.** 192
- **D.** 226
- **E.** 240

Question 8

The diameter of an original cylinder is x cm. and the length of the cylinder is y cm. If the diameter is doubled and the length is halved to make a second cylinder, then which **one** of the following statements is true?

- **A.** The volume of the second cylinder will be half the volume of the original cylinder.
- **B.** The volume of the second cylinder will be double the volume of the original cylinder.
- **C.** The volume of the second cylinder will be a quarter of the volume of the original cylinder.
- **D.** The volume of the second cylinder will be four times the volume of the original cylinder.
- **E.** The volume of the second cylinder will be eight times the volume of the original cylinder.

Question 9

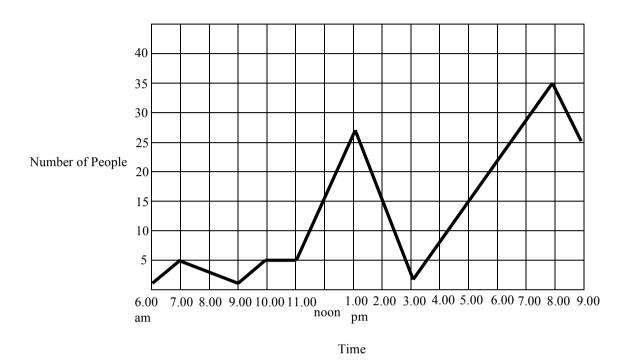
Mymy leaves home and cycles 15 km to her music lesson on a bearing of 130° . She then cycles at 24 km/hr for 20 minutes on a bearing of 200° to get to her friend's house. The distance the friend's house is from Mymy's house is closest to

- **A.** 12.4 km
- **B.** 13.0 km
- **C.** 14.4 km
- **D.** 17.2 km
- **E.** 19.3 km

End of Module 2

Before answering these questions you **must** shade the Graphs and relations box on the answer sheet for multiple-choice questions

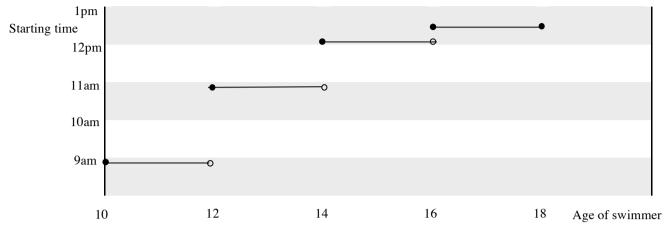
Question 1



The above graph shows the number of people entering a take-away shop between 6.00 am and 9.00 pm. The number of hours that there were more than 15 people entering the shop is closest to

- **A.** 2
- **B.** 3
- **C.** 5
- **D.** 6
- **E.** 8





The above graph shows the times for various events at an interschool swimming competition. Which one of the following statements is **true**?

- A. 13 and 14 year old students have the same start time.
- **B.** 16 year old students start at 1.00 pm
- **C.** All start times cater for two age groups.
- **D.** All start times cater for three age groups
- **E.** The number of different age groups that swim before 12.00pm is 4

Question 3

A car company charges \$50 per day to hire a car and then \$30 per kilometer travelled. Guy hires a car for 7 days and travels x km. The equation showing his total cost is

- **A.** C = 50 + 30x
- **B.** C = 30x 50
- C. C = 30x + 350
- **D.** C = 210x + 350
- **E.** C = 210x + 50

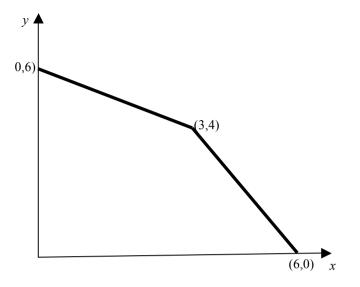
Question 4

If 2x + 3y = 18 and 5x - 2y = 26, then 3x + 5y equals

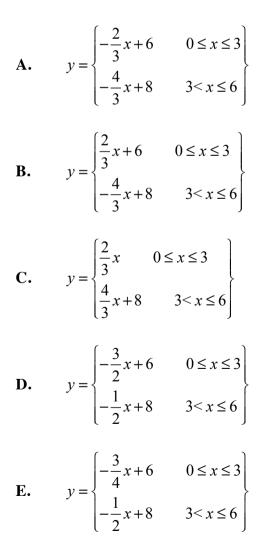
A. 8

- **B.** 10
- **C.** 24
- **D.** 28
- **E.** 44

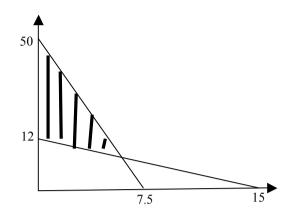
Question 5



The line segment graph above represents the function with the rule



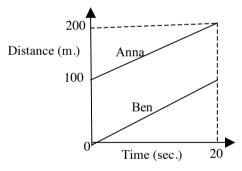
Question 6



Which one of the following describes the shaded region?

А.	$x \ge 0$,	$4x + 5y \ge 60,$	$20x + 3y \le 150$
В.	$x \ge 0$,	$4x + 5y \le 60,$	$20x + 3y \ge 150$
C.	$x \ge 0$,	$5x + 4y \ge 60,$	$20x + 3y \le 150$
D.	$x \ge 0$,	$5x + 4y \le 60,$	$20x + 3y \ge 150$
Е.	$x \ge 0$,	$4x + 5y \le 60,$	$2x + 6y \le 150$

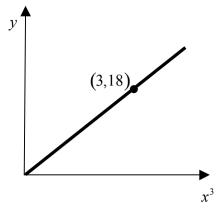
Question 7



The above graph shows the distance versus time for two runners, Anna and Ben. Anna and Ben run towards a finish line 200 m. from 0, with Ben running at a speed of 8 m/sec. Which one of the following statements is **true**?

- **A.** Anna is given a 100m start but Ben wins.
- **B.** Anna's speed is 10 m/sec.
- C. Ben wins by 60 m.
- **D.** Anna is given a 100 m start and then wins by 60 m.
- **E.** Anna wins by 40 m.

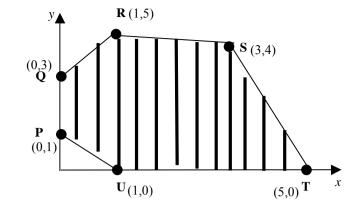
Question 8



The rule for the above graph is

- **A.** $y = \frac{2}{3}x^3$
- **B.** $y = \frac{1}{3}x^3$
- **C.** $y = \frac{3}{2}x^3$
- **D.** $y = \frac{3}{5}x^3$
- **E.** $y = 6x^3$

Question 9



The shaded region in the above graph represents the feasible region for a linear programming problem. If the objective function is Z = ax + y, then the maximum value of Z will occur at point R if

- **A.** $\frac{1}{2} < a < 2$
- **B.** $-2 < a < \frac{1}{2}$
- **C.** $-\frac{1}{2} < a < 2$
- **D.** $-2 < a < -\frac{1}{2}$
- **E.** $a < -\frac{1}{2}$

End of Module 3

Before answering these questions you **must** shade the Business-related mathematics box on the answer sheet for multiple-choice questions

Question 1

After a 15% depreciation over one year, May's car was valued at\$12,360. The value of May's car at the beginning of this year was closest to

- **A.** \$13,000
- **B.** \$13,500
- **C.** \$14,000
- **D.** \$14,500
- **E.** \$15,000

Question 2

Aaron buys a \$1,400 computer and is given an 8% discount on this price. However, he still has to pay 10% G.S.T. What is the total price he pays for the computer?

- **A.** \$1159.20
- **B.** \$1372
- **C.** \$1416.80
- **D.** \$1428
- **E.** \$1540

The following information relates to Questions 3 and 4

Jane buys a TV for \$3,500. She agrees to pay a deposit of \$500 and the balance is to be repaid in 24 monthly instalments of \$160.

Question 3

The amount of interest Jane pays is

- **A.** \$340
- **B.** \$760
- **C.** \$840
- **D.** \$3000
- **E.** \$3340

Question 4

The flat rate annual interest is

- **A.** 12%
- **B.** 14%
- **C.** 21%
- **D.** 24%
- **E.** 28%

Question 5

The following is a bank statement for the first quarter of 2009 for Greta Green.

Date	Deposit	Withdrawal	Balance
5/1		\$200	\$9360
3/2	\$1100		\$10460
15/2		\$350	\$10110
27/2		\$600	\$9510
8/3	\$800		\$10310
31/3		\$200	\$10110

If interest of 5% per annum is paid on the minimum monthly balance, then the total interest paid for this three month period is closest to

A. \$116.80

B. \$117.65

C. \$120.75

D. \$1416.50

E. \$1449

Question 6

An office purchases a machine for \$2,500. If the machine depreciates at $6\frac{1}{2}$ % of the purchase price per annum, then the number of years it will take for the machine to reach a scrap value of \$550 is

A. 11

B. 12

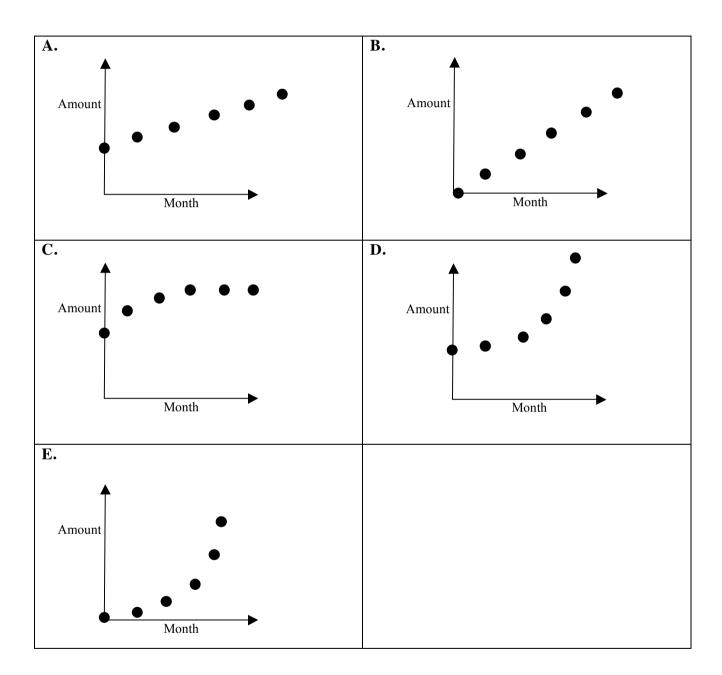
C. 13

D. 14

E. 15

Question 7

Polly invests \$25,000 at a fixed interest rate compounding monthly for six months. Which graph best represents the amount of the investment over this time?



Question 8

Donald takes out a home loan for \$360,000 for 25 years at an interest rate of 5% per annum compounded monthly. The amount he must repay each month is closest to

А.	\$1263.80
B.	\$2104.53
C.	\$4610.99
D.	\$14465
E.	\$15192.97

Question 9

Aisha invested 5000 earning 4% per annum compounded monthly. The balance in dollars after 3 years will be

A.
$$5000 \left(1 + \frac{4}{100}\right)^3$$

- **B.** $5000 \left(1 + \frac{4}{100}\right)^{36}$
- **C.** $5000 \left(1 + \frac{4}{300}\right)^{36}$
- **D.** $5000 \left(1 + \frac{4}{300}\right)^3$
- **E.** $5000 \left(1 + \frac{1}{300}\right)^{36}$

End of Module 4

Before answering these questions you **must** shade the Networks and decision mathematics box on the answer sheet for multiple-choice questions.

Question 1

If the sum of the degrees of the vertices of a network is 26, then the number of edges of this network is

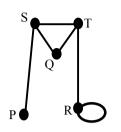
- A. 6
 B. 13
 C. 24
 D. 39
- **E** 52

Question 2

Which **one** of the following statements is true?

- **A.** All complete graphs have the same number of vertices as edges.
- **B.** It is not possible for a complete graph with more than two vertices to be planar.
- C. All complete graphs with more than two vertices have an Euler circuit.
- **D.** All complete graphs with more than two vertices have an Euler path.
- E. All complete graphs with more than two vertices have an Hamiltonian circuit.

Question 3



Which one of the following is the adjacency matrix for the above network?

А.	В.					
		ŀ	° Q) I	2	S
PQRST		$P \lceil 0$	0	0	1	0
$P \begin{bmatrix} 0 & 0 & 0 & 1 & 0 \end{bmatrix}$		Q 0				
$Q \mid 0 \mid 0 \mid 0 \mid 1 \mid 1$		$R \mid 1$	0	0	0	0
R 0 0 1 0 1		$S \mid 1$	1	0	1	1
S 1 1 0 0 1		$T \begin{bmatrix} 0 \end{bmatrix}$	1	1	1	0
$T \begin{bmatrix} 0 & 1 & 1 & 1 & 0 \end{bmatrix}$		L				_

C.

	Р	Q	R		S	T
Р	0	0	0	1	0]
Q	0	0	0	1	1	
R	0	0	1	0	1	
S	1	1	0	0	0	
Т	0 0 1 0	1	0	0	0_	

E.

P Q R S T $T \mid 0 \mid 1 \mid 1 \mid 1 \mid 0$

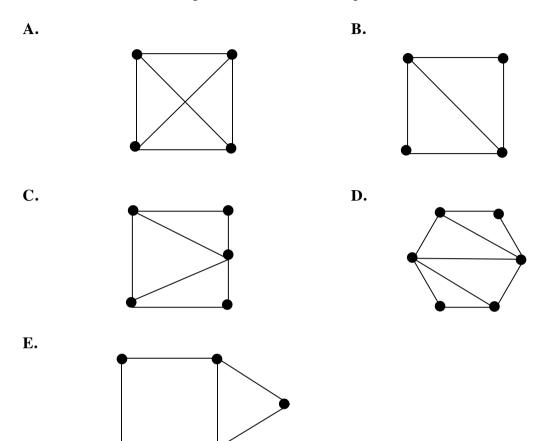
D.

	Р		R			
Р	0 0 1 1 0	0	0	1	0	
Q	0	0	0	1	1	
R	1	0	2	0	1	
S	1	1	0	0	0	
T	0	1	0	0	0_	

Т

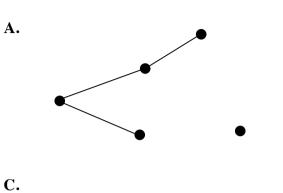
Question 4

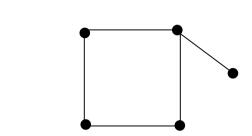
Which one of the following does not have an Euler path?



Question 5

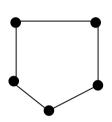
Which one of the following is a tree?

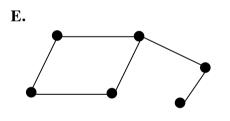




D.

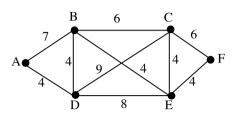
B.





Question 6

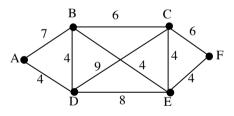
Anne lives in a country town and needs to travel to a large shopping centre. The following graph shows the different paths and distances from Anne's home at A to the shopping centre at F. The distances are in kilometres.



The shortest distance from Anne's home to the shopping centre is

- **A.** 14 km.
- **B.** 15 km.
- **C.** 16 km.
- **D.** 18 km.
- **E.** 19 km.

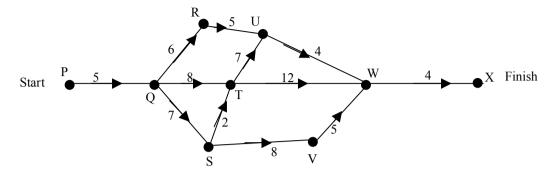
Question 7



What is the weight of the minimal spanning tree in the above diagram?

- **A.** 14
- **B.** 15
- **C.** 20
- **D.** 22
- **E.** 24

The following information relates to Questions 8 and 9



The above network shows the length of time in hours for the completion of the various activities of a project.

Question 8

The critical path for the above network is

- A. PQRUWX
- **B.** P Q T U W X
- **C. PQTWX**
- **D.** PQSTUWX
- **E. PQSTWX**

Question 9

The latest starting time for activity U, so as not to hold up the project is

- **A.** 16 hours
- **B.** 20 hours
- **C.** 22 hours
- **D.** 24 hours
- E. 26 hours

End of Module 5

Before answering these questions you **must** shade the Matrices box on the answer sheet for multiple-choice questions

Question 1

Which one of the following would you use to begin solving these simultaneous equations?

$$2x - y = 5$$
$$x - y + z = 4$$
$$x + 3z = 7$$

A.
$$\begin{bmatrix} 2 & -1 & 0 \\ 1 & -1 & 1 \\ 1 & 3 & 0 \end{bmatrix} \begin{bmatrix} x \\ y \\ z \end{bmatrix} = \begin{bmatrix} 5 \\ 4 \\ 7 \end{bmatrix}$$

C.
$$\begin{bmatrix} x \\ y \\ z \end{bmatrix} \begin{bmatrix} 2 & -1 & 0 \\ 1 & -1 & 1 \\ 1 & 3 & 0 \end{bmatrix} = \begin{bmatrix} 5 \\ 4 \\ 7 \end{bmatrix}$$

E.
$$\begin{bmatrix} 5\\4\\7 \end{bmatrix} \begin{bmatrix} x\\y\\z \end{bmatrix} = \begin{bmatrix} 2 & -1 & 0\\1 & -1 & 1\\1 & 3 & 0 \end{bmatrix}$$

B.
$$\begin{bmatrix} 2 & 1 & 1 \\ -1 & -1 & 1 \\ 1 & 3 & 0 \end{bmatrix} \begin{bmatrix} x \\ y \\ z \end{bmatrix} = \begin{bmatrix} 5 \\ 4 \\ 7 \end{bmatrix}$$

D.
$$\begin{bmatrix} 2 & -1 & 0 \\ 1 & -1 & 1 \\ 1 & 0 & 3 \end{bmatrix} \begin{bmatrix} x \\ y \\ z \end{bmatrix} = \begin{bmatrix} 5 \\ 4 \\ 7 \end{bmatrix}$$

Question 2

If
$$\begin{bmatrix} 1 & 3 & 2 \\ 3 & 0 & 4 \end{bmatrix} \begin{bmatrix} 0 & 1 \\ x & -3 \\ 4 & 0 \end{bmatrix} = \begin{bmatrix} 2 & -8 \\ 16 & 3 \end{bmatrix}$$

then the value of x is

- **B.** 1
- **C.** 2
- **D.** -1
- **E.** -2

Question 3

If $P =$	$\begin{bmatrix} 5\\ -1\\ 2 \end{bmatrix}$	-1 5 2	2 2 2]	then P^2	equals
А.	6 <i>P</i>				
B.	P^{-1}				
C.	Ι				
D.	6 <i>I</i>				
Е.	6 <i>P</i> -	1			

Question 4

If *P* and *Q* are 3×2 matrices and *R* and *T* are 1×3 matrices, then which ONE of the following is defined?

- A. P(Q+T)
- **B.** P(R+T)
- C. (T+R)Q
- **D.** *PQ*
- E. RPQ

Question 5

If $A =$	$\left[\begin{array}{c} 6\\8\end{array}\right]$	$\begin{bmatrix} 1 \\ 4 \end{bmatrix} \text{ and } I = \begin{bmatrix} 1 \\ 0 \end{bmatrix}$	$\begin{bmatrix} 0 \\ 1 \end{bmatrix} \text{ and } \det(A - kI) = 0 \text{ , then } k \text{ could equal}$
А.	1		
B.	4		
C.	6		
D.	8		
Е.	10		

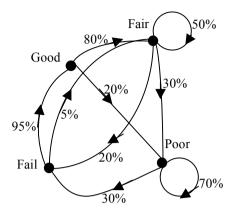
Question 6

	Ba	iys	Lees		
	Light	Dark	Light	Dark	
Soft Centre	440	520	230	390	
Hard Centre	360	195	480	500	

Two confectioners, Bays and Lees, make light and dark chocolates with soft or hard centres. The table above shows the number of each type of chocolate made by each of the confectioners on a particular day. The cost of a chocolate at both stores depends only on whether the chocolate is dark or light. If the cost of a light chocolate is \$1.50 at each store and the cost of a dark chocolate is \$1.00 at Bays and \$3.00 at Lees, then which one of the following would give the cost of soft centre and hard centre chocolates at Lees?

A.	В.
$\begin{bmatrix} 440 & 520 \\ 360 & 195 \end{bmatrix} \begin{bmatrix} 1.50 \\ 3.00 \end{bmatrix}$	$\begin{bmatrix} 230 & 480 \\ 390 & 500 \end{bmatrix} \begin{bmatrix} 1.50 \\ 3.00 \end{bmatrix}$
С.	D.
$\begin{bmatrix} 230 & 390 \\ 480 & 500 \end{bmatrix} \begin{bmatrix} 1.50 & 3.00 \end{bmatrix}$ E.	$\begin{bmatrix} 230 & 480 \\ 390 & 500 \end{bmatrix} \begin{bmatrix} 1.50 & 3.00 \end{bmatrix}$
$\begin{bmatrix} 230 & 390 \\ 480 & 500 \end{bmatrix} \begin{bmatrix} 1.50 \\ 3.00 \end{bmatrix}$	

The following information relates to Questions7 and 8



Question 7

A taxi company finds that car brakes when tested can be classified as good, fair, poor or fail. The above transition diagram can be used to predict the state of brakes at future inspections when the company only replaces brakes that have failed. Which one of the following matrices is equivalent to the transition diagram above?

٨	
A	•

	This check up				
				Poor	
	Good	0.95 0.05 0 0	0.80	0.30	0]
Next check up	Fair	0.05	0	0	0.20
	Poor	0	0	0.70	0.30
	fail	0	0.20	0	0.95

This check up

				Poor		
Next check up	Good	0	0.80	0.20	0	
	Fair	0	0.50	0.30	0.20	
	Poor	0	0	0.70	0.30	
	fail	0.95	0.50	0	0	

C.

This check up Good Fair Poor Fail Good 0 0.80 0.20 0 Fair 0 0.50 0.30 0.20 Next check up Poor 0 0 0.70 0.30 fail | 0.95 0.05 0 0

E.

	This check up				
		Good	Fair	Poor	Fail
	Good	0	0	0	0.95]
Next check up	Fair	0.80	0.50	0	0.5
	Poor	0.20	0.30	0.70	0
	fail	0	0.20	0.30	0

D.

This check up

				Poor		
	Good	0	0	0	0.95	
Next check up	Fair	0.80	0.50	0	0.05	
	Poor	0.20	0.30	0.70	0	
Next check up	fail	0	0.20	0.30	0	

Question 8

If 50 cars have fair brakes at one inspection, how many of these cars will you expect to have brakes that fail the next inspection?

- **A.** 2
- **B.** 3
- **C.** 5
- **D.** 8
- **E.** 10

Question 9

If
$$X = \begin{bmatrix} a & b \\ b & a \end{bmatrix}$$
 and $Y = \begin{bmatrix} t & u \\ v & w \end{bmatrix}$

then for XY to equal YX, t must equal

- A. $\frac{a}{b^2 a^2}$ B. $\frac{b}{b^2 - a^2}$
- $\mathbf{C.} \qquad \frac{a}{a^2 b^2}$
- **D.** $\frac{b}{a^2-b^2}$
- **E.** *a*

End of Module 6

End of 2009 Further Mathematics Trial Examination 1 Multiple Choice Question Book

Kilbaha Multimedia Publishing	Tel: (03) 9817 5374
PO Box 2227	Fax: (03) 9817 4334
Kew Vic 3101	kilbaha@gmail.com
Australia	http://kilbaha.googlepages.com