



Kilbaha Multimedia Publishing	Tel: (03) 9018 5376
PO Box 2227	Fax: (03) 9817 4334
Kew Vic 3101	kilbaha@gmail.com
Australia	http://kilbaha.com.au

© Kilbaha Multimedia Publishing 2011 ABN 47 065 111 373

IMPORTANT COPYRIGHT NOTICE

- This material is copyright. Subject to statutory exception and to the provisions of the relevant collective licensing agreements, no reproduction of any part may take place without the written permission of Kilbaha Pty Ltd.
- The contents of this work are copyrighted. Unauthorised copying of any part of this work is illegal and detrimental to the interests of the author.
- For authorised copying within Australia please check that your institution has a licence from http://www.copyright.com.au/. This permits the copying of small parts of the material, in limited quantities, within the conditions set out in the licence.
- Teachers and students are reminded that for the purposes of school requirements and external assessments, students must submit work that is clearly their own.
- Schools which purchase a licence to use this material may distribute this electronic file to the students at the school for their exclusive use. This distribution can be done either on an Intranet Server or on media for the use on stand-alone computers.
- Schools which purchase a licence to use this material may distribute this printed file to the students at the school for their exclusive use.

Reproduction and communication for educational purposes The Australian Copyright Act 1968 (the Act) allows a maximum of one chapter or 10% of the pages of this work, to be reproduced and/or communicated by any educational institution for its educational purposes provided that educational institution (or the body that administers it) has given a remuneration notice to Copyright Agency Limited (CAL) under the Act.

For details of the CAL licence for educational institutions contact CAL, Level 15, 233 Castlereagh Street, Sydney, NSW, 2000 Tel: (02) 9394 7600 Fax: (02) 9394 7601 Email: info@copyright.com.au

- The Word file (if supplied) is for use ONLY within the school
- It may be modified to suit the school syllabus and for teaching purposes.
- All modified versions of the file must carry this copyright notice
- Commercial use of this material is expressly prohibited

VICTORIAN CERTIFICATE OF EDUCATION 2011

FURTHER MATHEMATICS

Trial Written Examination 1 (Facts, skills and applications)

Reading time: 15 minutes Total writing time: 1 hour 30 minutes

MULTIPLE-CHOICE QUESTION BOOK

Structure of book

Section	Number of questions	Number of questions to be answered	Number of modules	Number of modules to be answered	Number of marks
А	13	13			13
В	54	27	6	3	27
					Total 40

- Students are permitted to bring into the exam room: pens, pencils, highlighters, erasers, sharpeners, rulers, one bound reference, one approved graphics calculator or approved CAS calculator or CAS software and, if desired, one scientific calculator. Calculator memory DOES NOT need to be cleared.
- Students are NOT permitted to bring into the examination room: blank sheets of paper and/or white out liquid/tape.

Materials supplied

- Question book of 48 pages.
- Answer sheet for multiple-choice questions.
- There is a sheet of miscellaneous formula supplied.
- Working space is provided throughout the book.

Instructions

- Detach the formula sheet from the book during reading time.
- Check that your **name and student number** as printed on your answer sheet for multiplechoice questions are correct, **and** sign your name in the space provided to verify this.
- Unless otherwise indicated, the diagrams in this book are **not** drawn to scale.

At the end of the examination

• You may keep this question book.

Students are NOT permitted to bring mobile phones and/or any other unauthorised electronic devices into the examination room.

© KILBAHA PTY LTD 2011

VCE FURTHER MATHEMATICS 2011 Trial Written Examination 1 ANSWER SHEET

NAME: _____

STUDENT ______NUMBER

SIGNATURE_____

Instructions

- Write your name in the space provided above.
- Write your student number in the space provided above. Sign your name.
- Use a **PENCIL** for **ALL** entries. If you make a mistake, **ERASE** it - **DO NOT** cross it out.
- Marks will **NOT** be deducted for incorrect answers.
- NO MARK will be given if more than ONE answer is completed for any question.
- All answers must be completed like **THIS** example.

A B	С	D	Е
-----	---	---	---

Section A

E E E
E E
E
Г
E
E
E
E
E
E
E
E
E

Please turn over ...

VCE FURTHER MATHEMATICS 2011 Trial Written Examination 1 ANSWER SHEET

Section B

(Shade the boxes of the three modules selected. There are a total of six from which to choose)

Module 1	1	Α	В	С	D	Е
	2	Α	В	С	D	Е
Number	3	А	В	С	D	Е
patterns	4	А	В	С	D	Е
	5	А	В	С	D	Е
	6	А	В	С	D	Е
	7	А	В	С	D	Е
	8	А	В	С	D	Е
	9	А	В	С	D	Е
Module 2	1	А	В	С	D	Е
	2	Α	В	С	D	Е
Geometry and	3	Α	В	С	D	Е
trigonometry	4	Α	В	С	D	Е
	5	А	В	С	D	Е
	6	А	В	С	D	Е
	7	Α	В	С	D	Е
	8	Α	В	С	D	Е
	9	А	В	С	D	Е
Module 3	1	А	В	С	D	Е
	2	А	В	С	D	Е
Graphs and	3	А	В	С	D	Е
relations	4	А	В	С	D	Е
	5	Α	В	С	D	Е
	6	А	В	С	D	Е
	7	Α	В	С	D	Е
	8	А	В	С	D	Е
	9	А	В	С	D	Е

Please turn over ...

VCE FURTHER MATHEMATICS 2011 Trial Written Examination 1 ANSWER SHEET

Section B

(Shade the boxes of the three modules selected. There are a total of six from which to choose)

·							
	Module 4	1	А	В	С	D	Е
		2	Α	В	С	D	E
	Business-	3	Α	В	С	D	E
	related	4	А	В	С	D	E
	mathematics	5	А	В	С	D	E
		6	Α	В	С	D	E
		7	Α	В	С	D	E
		8	Α	В	С	D	Е
		9	Α	В	С	D	E
	Module 5	1	А	В	С	D	Е
		2	А	В	С	D	Е
	Networks and	3	А	В	С	D	Е
	decision	4	А	В	С	D	Е
	mathematics	5	А	В	С	D	Е
		6	Α	В	С	D	Е
		7	Α	В	С	D	Е
		8	Α	В	С	D	E
		9	Α	В	С	D	E
	Module 6	1	Α	В	С	D	Е
		2	А	В	С	D	Е
	Matrices	3	А	В	С	D	Е
		4	А	В	С	D	Е
		5	А	В	С	D	E
		6	А	В	С	D	Е
		7	А	В	С	D	Е
		8	А	В	С	D	Е
		9	Α	В	С	D	Е

Please DO NOT fold, bend or staple this form

FURTHER MATHEMATICS

Written examinations 1 and 2

FORMULA SHEET

Directions to students

Detach this formula sheet during reading time.

This formula sheet is provided for your reference.

FURMATH EX 1&2

² Further Mathematics Formulas

Core: Data analysis

standardised score:	$z = \frac{x - \overline{x}}{s_x}$
least squares line:	$y = a + bx$ where $b = r \frac{s_y}{s_x}$ and $a = \overline{y} - b\overline{x}$
residual value:	residual value = actual value – predicted value
seasonal index:	seasonal index= $\frac{\text{actual figure}}{\text{deseasonalised figure}}$

Module 1: Number patterns

arithmetic series:	$a + (a + d) + \dots + (a + (n - 1)d) = \frac{n}{2}[2a + (n - 1)d] = \frac{n}{2}(a + l)$
geometric series:	$a + ar + ar^{2} + + ar^{n-1} = \frac{a(1 - r^{n})}{1 - r}, r \neq 1$
infinite geometric series:	$a + ar + ar^{2} + ar^{3} + = \frac{a}{1 - r}, r < 1$

Module 2: Geometry and trigonometry

area of a triangle:	$\frac{1}{2}bc\sin A$
Heron's formula:	$A = \sqrt{s(s-a)(s-b)(s-c)} \text{ where } s = \frac{1}{2}(a+b+c)$
circumference of a circle:	$2\pi r$
area of a circle:	πr^2
volume of a sphere: surface area of a sphere:	$\frac{4}{3}\pi r^3$ $4\pi r^2$
volume of a cone: volume of a cylinder:	$\frac{1}{3}\pi r^2 h$ $\pi r^2 h$
volume of a prism:	area of base \times height
volume of a pyramid:	$\frac{1}{3}$ area of base × height

2011 Further Mathematics Trial Examination 1

FURMATH EX 1&2

3

 $c^2 = a^2 + b^2 - 2ab\cos C$

Pythagoras' theorem:	$c^2 = a^2 + b^2$
sine rule:	$\frac{a}{\sin A} = \frac{b}{\sin B} = \frac{c}{\sin C}$

cosine rule:

Module 3: Graphs and relations

Straight line graphs

gradient (slope): $m = \frac{y_2 - y_1}{x_2 - x_1}$

equation: y = mx + c

Module 4: Business-related mathematics

simple interest:	$I - \frac{P_1}{P_2}$	r <i>T</i>
simple interest.	$I = \frac{1}{10}$	00

compound interest:	$A = PR^n \text{ where } R = 1 + \frac{r}{100}$

hire purchase:

effective rate of interest $\approx \frac{2n}{n+1} \times$ flat rate

annuities:
$$A = PR^n - \frac{Q(R^n - 1)}{R - 1}, \text{ where } R = 1 + \frac{r}{100}$$

Module 5: Networks and decision mathematics

Euler's formula: v + f = e + 2

Module 6: Matrices

determinant of a 2 × 2 matrix:
$$A = \begin{bmatrix} a & b \\ c & d \end{bmatrix}$$
; det $A = \begin{vmatrix} a & b \\ c & d \end{vmatrix} = ad - bc$

inverse of a 2 × 2 matrix:
$$A^{-1} = \frac{1}{\det A} \begin{bmatrix} d & -b \\ -c & a \end{bmatrix}$$
 where det $A \neq 0$

END OF FORMULA SHEET

Specific Instructions for Section A

Section A consists of 13 questions

Answer **all** questions in this section.

A correct answer scores 1 mark, an incorrect answer scores 0. No mark will be given for a question if two or more letters are shaded for that question. Marks will not be deducted for incorrect answers and you should attempt every question.

Core

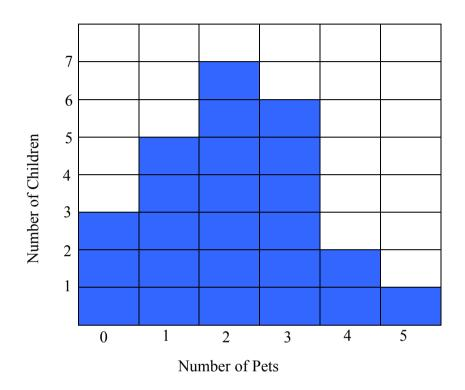
Question 1

A class of 24 students has a mean test mark of 16. Another class of 15 students who sat the same test has a mean test mark of 18. The mean for the two classes combined is closest to

- **A.** 16.1
- **B.** 16.2
- **C.** 16.5
- **D.** 16.7
- **E.** 16.8

Question 2

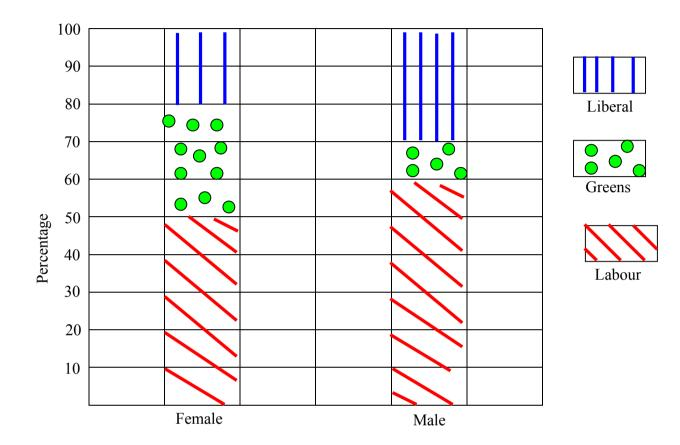
The children in Mr. Clooney's Biology class were asked how many pets they owned. The results are shown in the graph below.



The total number of pets owned by these children is

- **A.** 11
- **B.** 24
- **C.** 28
- **D.** 50
- **E.** 53

Question 3



The results of an election where 85000 males and 70000 females voted is shown in the graph above. Which one of the following statements is correct?

- A. 12500 more males than females voted for the Greens
- **B.** 12500 more females than males voted for the Greens
- C. 3500 more females than males voted for the Greens
- **D.** 3500 more males than females voted for the Greens
- **E.** The number of females who voted for the Greens was three times the number of males who voted for the greens.

Question 4

A student scores 35 on a test where the standard deviation is 5. If the student's standardized score is -1, then the mean mark for this test is

- **A.** 25
- **B.** 30
- **C.** 40
- **D.** 45
- **E.** 50

Question 5

Alcohol frequency	Age					
	<12 years	$12 \le Age < 15$	$15 \le Age < 18$	$18 \le Age \le 21$	Total	
> Once a week	25	41		90	204	
Once a week	32		94	109	359	
< Once a week	84	97		46		
Never	59		36	15	158	
Total	200			260	1020	

A survey asked people 21 years and younger how often they drank alcohol. The results are given in the table above. The percentage of these people who drink alcohol and are at least 15 years but less than 18 years is closest to

- **A.** 13%
- **B.** 21%
- **C.** 24%
- **D.** 25%
- **E.** 45%

Question 6

The heights of 300 students are approximately normally distributed with a mean of 168 cm and a standard deviation of 4 cm. The number of students with a height between 164 cm and 176 cm is closest to

- **A.** 204
- **B.** 245
- **C.** 264
- **D.** 285
- **E.** 298

The following information relates to questions 7 and 8

The heights of ten sports women have a mean of 175 cm and a standard deviation of 7 cm, while the weights of these women have a mean of 60 kg and a standard deviation of 6 kg. Pearson's correlation coefficient for this bivariate data where height is the independent variable is 0.93.

Question 7

The equation of the least squares regression line is closest to

- **A.** Weight = $0.8 \times height 79$
- **B.** $Weight = 0.8 \times height 127$
- **C.** $Weight = 0.8 \times height 60$
- **D.** $Weight = 1.1 \times height 109$
- **E.** Weight = $1.1 \times height 133$

Question 8

From the given data it can be deduced that approximately

- **A.** 93% of the variation in the weight of these sports women can be explained by the variation in their height.
- **B.** 93% of the variation in the height of these sports women can be explained by the variation in their weight.
- **C.** 86% of the variation in the weight of these sports women can be explained by the variation in their height.
- **D.** 86% of the variation in the height of these sports women can be explained by the variation in their weight.
- **E.** 9.6% of the variation in the weight of these sports women can be explained by the variation in their height.

The table below shows the relationship between the number of runs Paul makes in a cricket match and the time he spends in practice before the match.

Number of hours practice	0	1	2	3	4
Number of runs in match	3	7	19	39	67

Question 9

Which one of the following transformations is most likely to linearise the relationship?

- A. Number of runs in match = log(number of hours of practice)
- **B.** Number of runs in match = $\frac{1}{\text{number of hours of practice}}$
- **C.** (Number of runs in match)² = number of hours of practice
- **D.** Number of runs in match = $(number of hours of practice)^2$
- **E.** log(number of runs in match) = number of hours of practice

Page 8

Core

Question 10

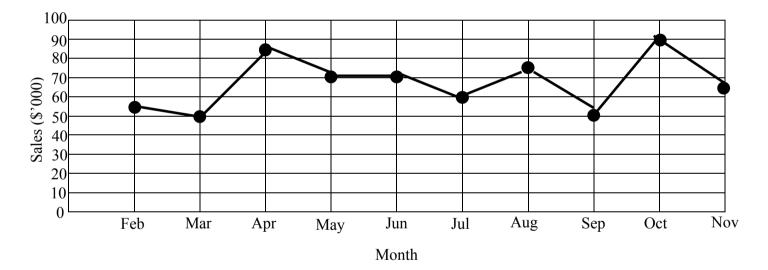
Points are plotted on a scatter plot and the least squares regression line is then drawn. This line passes through the points (0,10) and (8,4). If the residual value when x = 6 is -2.5, then the given point on the scatter plot when x = 6 is

A.	(6, -0.5))

- **B.** (6, 2)
- **C.** (6, 3)
- **D.** (6, 5.5)
- **E.** (6, 8)

The following information relates to Questions 11 and 12

The monthly sales figures, in thousands of dollars, for a company are shown in the graph below.



Question 11

The time series plot is to be smoothed using 3 point median smoothing. The smoothed sales figure for October is

A.	\$25000
B.	\$50000
C.	\$60000

- **D.** \$65000
- **E.** \$90000

Question 12

If these figures are smoothed using a five point moving average, then the smoothed sales value for August is closest to

- **A.** \$60000
- **B.** \$62000
- **C.** \$65000
- **D.** \$67000
- **E.** \$69000

Question 13

Deseasonalised prices for petrol for one particular week are given in the following table.

Day	Sun	Mon	Tues	Wed	Thurs	Fri	Sat
Price (cents/litre)	102.6	101.5	100.1	99.8	99.9	103.4	105

The seasonal indices for the price of petrol are given in the following table.

Day	Sun	Mon	Tues	Wed	Thurs	Fri	Sat
Seasonal Index	1.2	0.9	0.8	0.7	0.8	1.3	1.3

The predicted price of petrol for the Wednesday of the following week is closest to

- **A.** 71 cents
- **B.** 73 cents
- **C.** 102 cents
- **D.** 104 cents
- **E.** 149 cents

END OF SECTION A

Page

Instructions for Section B

Select **three** modules and answer **all** questions within the modules selected, in pencil, on the answer sheet provided for multiple-choice questions.

Show the modules you are answering by shading the matching boxes on your multiple-choice answer sheet.

Choose the response that is **correct** for the question.

A correct answer scores 1 mark, an incorrect answer scores 0.

Marks will not be deducted for incorrect answers.

No marks will be given if more than one answer is completed for any question.

Module

Module 1:	Number patterns	 12
Module 2:	Geometry and trigonometry	 17
Module 3:	Graphs and relations	 23
Module 4:	Business-related mathematics	 30
Module 5:	Networks and decision mathematics	 34
Module 6:	Matrices	 42

Before answering these questions you **must** shade the Number patterns box on the answer sheet for multiple-choice questions

Question 1

Which one of the following is an arithmetic sequence?

А.	$\frac{1}{2}, \frac{1}{3}, \frac{1}{4}, \frac{1}{5}$
В.	2, 4, 8, 16
C.	6, 2, -2, -6
D.	3, 0, -3, -9
E.	$1, 1\frac{1}{2}, 2\frac{1}{2}, 3\frac{1}{2}$

Question 2

The first three terms of a sequence are 5, 1.25, 0.3125. The fifth term of this sequence is closest to

- **A.** 0.01
- **B.** 0.02
- **C.** 0.04
- **D.** 0.07
- **E.** 0.08

Question 3

The next four terms in the sequence $t_n = 2t_{n-1} + t_{n-2}$ $t_1 = 1, t_2 = 3$ are

- **A.** 5, 13, 31, 75
- **B.** 5, 13, 29, 61
- **C.** 7, 15, 33, 69
- **D.** 7, 15, 31, 63
- **E.** 7, 17, 41, 99

Question 4

The sixth term of a geometric sequence is 96 and the seventh term is 192. The value of the third term of this sequence is

- **A.** 3
- **B.** 6
- **C.** 8
- **D.** 12
- **E.** 24

Question 5

A farmer records the amount of water present in his dam at the beginning of several weeks and notes that the amount of water present follows a pattern. The results for the first three weeks are listed in the table below.

Week number	Number of litres present
1	80000
2	72000
3	64000

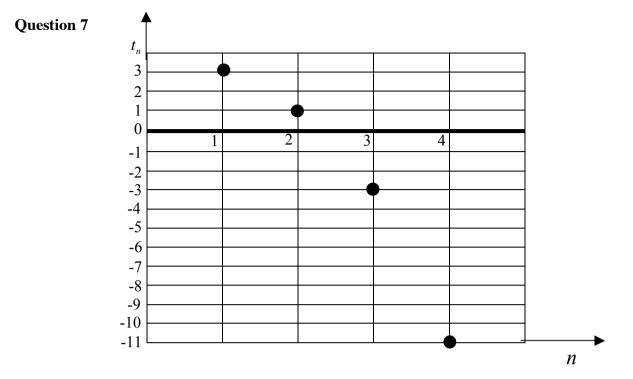
If there is no rain and the only loss of water is due to evaporation, then the number of litres of water in the dam at the beginning of week 10 will be

- **A.** 0
- **B.** 8000
- **C.** 12000
- **D.** 16000
- **E.** 20000

Question 6

Jan adds the numbers $6 + 9 + 12 + \dots$ and keeps adding, following the pattern, until the sum of the numbers is 357. How many numbers does Jan add?

- **A.** 11
- **B.** 12
- **C.** 13
- **D.** 14
- **E.** 15



The graph of the difference equation, $t_n = at_{n-1} - b$ $t_1 = 3$ is shown above. The values of *a* and *b* are

- **A.** a = 2, b = 5
- **B.** a = 2, b = 7
- **C.** a = -2, b = 5
- **D.** a = -2, b = -5
- **E.** a = -2, b = 7

Question 8

In a certain region there were 320 koalas at the beginning of 2011. It is known that this koala population is decreasing each year by 15% of the previous year's population. The total number of these koalas that will have disappeared by the beginning of 2020 is closest to

- **A.** 74
- **B.** 87
- **C.** 233
- **D.** 246
- **E.** 25

Question 9

Ruby rides her bike so that each day she rides a certain percentage of the distance she rode the day before. She finds that the total distance she has ridden after 4 days is 65 km. If she keeps riding every day with this pattern, then the total distance she will ride will be 81km. The distance that Ruby rode the first day was

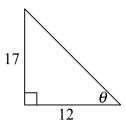
- **A.** 15 km
- **B.** 27 km
- **C.** 28 km
- **D.** 30 km
- **E.** 33 km

Page 16

End of Module 1

Before answering these questions you **must** shade the Geometry and trigonometry box on the answer sheet for multiple-choice questions

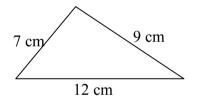
Question 1



The value of θ in the above triangle is closest to

- **A.** 34[°]
- **B.** 35[°]
- **C.** 45[°]
- **D.** 54⁰
- **E.** 55[°]

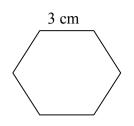
Question 2



The area of the above triangle is closest to

- **A.** 31 cm^2
- **B.** 32 cm^2
- **C.** 44 cm^2
- **D.** 980 cm^2
- **E.** 1960 cm^2

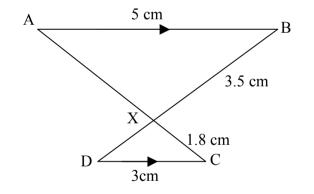
Question 3



A regular hexagonal park was designed on paper where each side was drawn 3 cm in length. If the scale of the drawing was 1:20000, then the actual length of each side of the park is

- **A.** 0.02 km
- **B.** 0.06 km
- **C.** 0.2 km
- **D.** 0.6 km
- **E.** 30000 cm

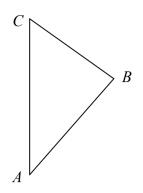
Question 4



In the above diagram which is not drawn to scale, AB = 5 cm, BX = 3.5 cm, CX = 1.8 cm and DC = 3 cm. If AB is parallel to DC, then the length of AX is closest to

- **A.** 1.08 cm
- **B.** 1.54 cm
- **C.** 2.1 cm
- **D.** 3 cm
- **E.** 4.3 cm

Question 5

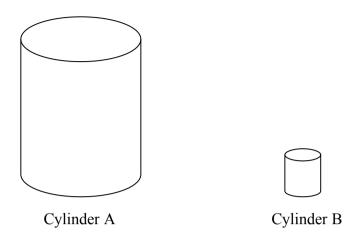


A ship sails from A on a bearing of N30⁰E to position B. It then heads N50⁰W until it reaches C, which is due north of A.

The magnitude of angle ABC is

- **A.** 30[°]
- **B.** 40°
- **C.** 50[°]
- **D.** 60°
- **E.** 100[°]

Question 6

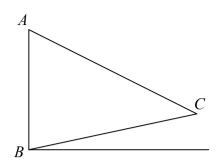


Cylinder B has a height of 3 cm and the diameter of its base is 2 cm. The ratio of the side lengths of cylinder A to the side lengths of cylinder B is 3 : 1.

The volume of cylinder A in cubic cm is closest to

- A 28
- **B.** 254
- **C.** 339
- **D.** 678
- **E.** 1018

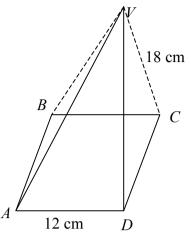
Question 7



A building, *AB*, stands at the foot of a hill, *BC*, which slopes at 10[°] to the horizontal. *C* is a point 40 m up the hill from *B* and $\angle ACB = 28^{°}$. The height of the building is closest to

- **A.** 20 m
- **B.** 23 m
- **C.** 25 m
- **D.** 28 m
- **E.** 30 m

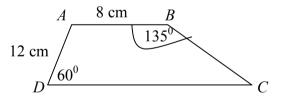
Question 8



The above right pyramid has a slant height, VC, of 18 cm, and a square base with side length, AD, of 12 cm. Angle VCA is closest to

- **A.** 20[°]
- **B.** 25[°]
- **C.** 28°
- **D.** 62°
- **E.** 71°

Question 9



ABCD is a trapezium where $\angle ADC = 60^{\circ}$, $\angle ABC = 135^{\circ}$, AD = 12 cm and AB = 8 cm. The area of ABCD is closest to

- **A.** 145 cm^2
- **B.** 154 cm^2
- **C.** 168 cm^2
- **D.** 225 cm^2
- **E.** 366 cm^2

End of Module 2

Before answering these questions you **must** shade the Graphs and relations box on the answer sheet for multiple-choice questions

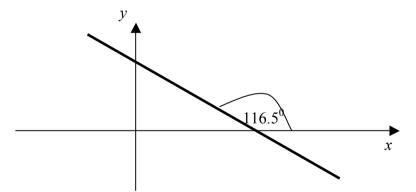
Question 1

Two parallel lines have the equations

y-3x-2=0 and 2y-ax-15=0The value of *a* is

- **A.** -3
- **B.** -1.5
- **C.** 1.5
- **D.** 3
- **E.** 6

Question 2



The gradient of the above line is closest to

- **A.** -3
- **B.** -2
- **C.** -1
- **D.** 1
- **E.** 3

Question 3

If $x - 3y \ge 6$, then

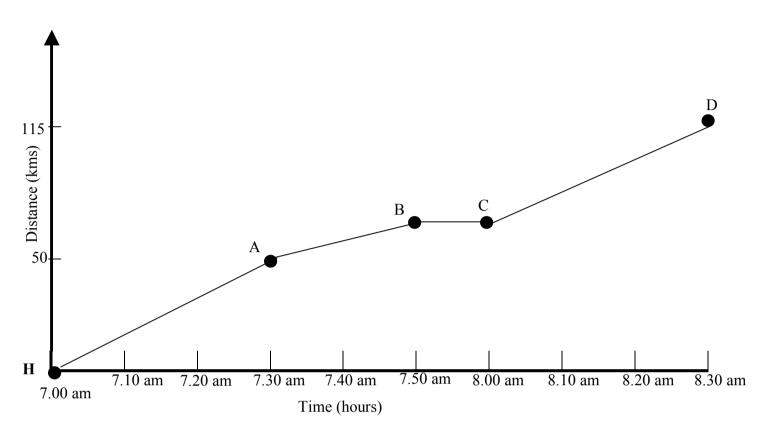
- $\mathbf{A.} \qquad \mathbf{6}y + 12 \leq 2x$
- $\mathbf{B.} \qquad y \ge \frac{1}{3}x 2$
- $\mathbf{C}. \qquad y \ge -\frac{1}{3}x + 2$
- **D.** $y \le -\frac{1}{3}x + 2$
- **E.** $6y \ge 2x 12$

Question 4

If the lines y = 2x + p and y = q - x intersect at the point (1,3) then the values of p and q are

- **A.** p = -1 and q = 2
- **B.** p = -1 and q = 4
- **C.** p = 1 and q = -2
- **D.** p = 1 and q = 4
- **E.** p = 1 and q = 2

Page 24



The following information refers to questions 5 and 6.

The above graph shows the time it takes for George to get to his place of work at **D** from his home at **H** when he takes the 7.00 am train. Between sections **A** and **B** of the trip, the train can only travel at 60 km/hr.

Question 5

The distance travelled between 7.00 am and 8.00 am is

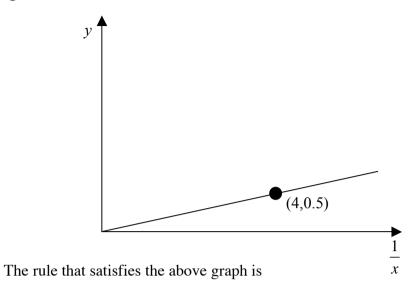
- **A.** 57.5 km
- **B.** 70 km
- **C.** 75 km
- **D.** 80 km
- **E.** 90 km

Question 6

The maximum speed that the train reaches for the whole trip is

- **A.** 76 km/hr
- **B.** 77 km/hr
- **C.** 90 km/hr
- **D.** 100 km/hr
- **E.** 115 km/hr

Question 7



A. $y = \frac{1}{2x}$ **B.** $y = \frac{1}{2}x$ **C.** $y = \frac{1}{8x}$

- $\mathbf{D.} \qquad y = \frac{1}{8}x$
- **E.** y = 2x

Module 3: Graphs and relations

Question 8

The graph where the shading represents the region

$$x \ge 0$$

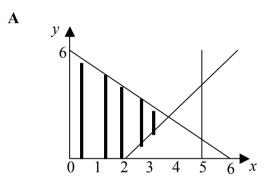
$$y \ge 0$$

$$x \le 5$$

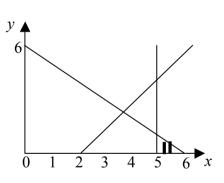
$$x + y \le 6$$

$$3x - 2y \le 6$$

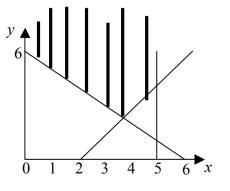
is

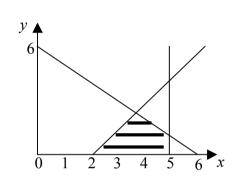






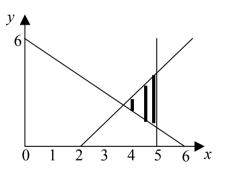
E







В



Module 3: Graphs and relations

Question 9

On Valentine's day, a long stem rose costs \$5.00 a stem and a short stem rose costs \$3.00 a stem at Bloom's Flower shop. The total number of roses sold that day at Bloom's Flower shop was 230 and the total price the customers paid for the roses was \$850. The number of long stem roses sold by Bloom's that day was

- **A.** 60
- **B.** 80
- **C.** 90
- **D.** 150
- **E.** 170

End of Module 3

Before answering these questions you **must** shade the Business-related mathematics box on the answer sheet for multiple-choice questions

Question 1

Stuart earns \$1200 a week gross. His employer deducts 9% of his gross pay for superannuation and 32% of his gross pay for tax. Stuart's take home pay each week is

- **A.** \$190
- **B.** \$492
- **C.** \$708
- **D.** \$742.56
- **E.** \$1010

Question 2

Emma bought a computer for \$1500. The computer depreciates by 13% of its original value each year. The amount of depreciation after two years is

- **A.** \$195
- **B.** \$390
- **C.** \$720
- **D.** \$780
- **E.** \$1110

Question 3

Josh purchased office equipment on hire purchase. He paid a deposit of \$2000 and then \$500 a month for 3 years. The cash price for the office equipment was \$13000. The amount of interest that Josh paid was

А.	\$3000
B.	\$5000
C.	\$6000
D.	\$7000
E.	\$9500

Question 4

Gerry invests \$20000 for four years at 8% per annum compound interest. The value of Gerry's investment at the end of the four years is

А.	$\frac{20000 \times 8 \times 4}{100}$
B.	$20000(1.08)^3$
C.	$20000(1.08)^4$
D.	$20000 + 20000(1.08)^3$

E. $20000 + 20000(1.08)^4$

Question 5

Tina invests \$30000 for 5 years. At the end of the 5 years, the value of her investment is \$39000. The simple interest rate per month that her investment earns is

- **A.** 0.5%
- **B.** 0.6%
- **C.** 5%
- **D.** 6%
- **E.** 12%

Question 6

Jess takes out a reducing balance loan with monthly repayments. This means that

- A. The amount of principal repaid each month increases.
- **B.** The amount of interest repaid each month increases.
- **C.** The amount of principal repaid each month is always the same.
- **D.** The amount of interest repaid each month is always the same.
- **E.** By the end of one year $\frac{1}{12}$ of the principal will be repaid.

Question 7

Laura increases her prices by 10% one year, then 8% the next year and 5% the following year. The percentage increase from the original price after the three price rises is closest to

- **A.** 7.7%
- **B.** 13%
- **C.** 22.6%
- **D.** 23%
- **E.** 24.7%

Question 8

Greta borrows \$250000 at 6.4% interest per annum compounding monthly, with monthly repayments of \$1850. The amount of money owing after 15 years is closest to

А.	\$24195
B.	\$60298
C.	\$75786
D.	\$94512
Е.	\$10138

Question 9

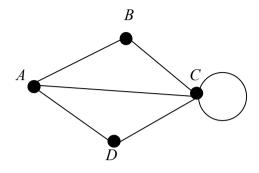
Graham borrows \$35000 at an interest rate of 8% per annum to buy a car. If he repays \$1000 per quarter and if interest is calculated quarterly on the reducing balance, the amount of the first repayment that is paid off the principal is

- **A.** \$300
- **B.** \$400
- **C.** \$500
- **D.** \$600
- **E.** \$700

End of Module 4

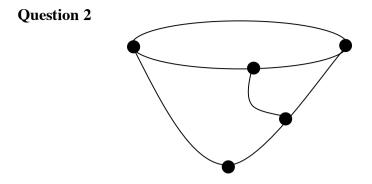
Before answering these questions you **must** shade the Networks and decision mathematics box on the answer sheet for multiple-choice questions.

Question 1



The degree of vertex C is

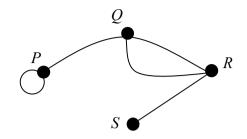
- **A.** 1
- **B.** 2
- **C.** 3
- **D.** 4
- **E.** 5



The above network is

- **A.** A Hamiltonian path
- **B.** A Hamiltonian circuit
- C. An Eulerian path
- **D.** An Eulerian circuit
- **E.** Both a Hamiltonian path and an Eulerian path

Question 3



The adjacency matrix for the above network is

А.					В.				
	Р	Q	R	S		Р	Q	R	S
Р	1	1	0	0	Р	- 1	1	0	0]
\mathcal{Q}	1	0	2	0 0	Q	1	2	1	0
R	0	2	0	1	R	0	2	0	1
S	0	0	1	0	S	0	0	1	0]



	Р	Q	R	S
P	2	1	0	0
Q	1	2	1	0
	~	•	~	

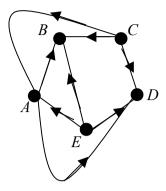
Ρ	2	1	0	0	
Q	1	2	1	0	
R	0	2	0	1	
S	2 1 0 0	0	1	0	

D.

	Р	Q	R	S	
Р	2	1	0	0	7
Q	1	2	2	0	
R	0	2	0	1	
S	$\begin{bmatrix} 2\\1\\0\\0 \end{bmatrix}$	0	1	0	

 $\begin{array}{c|cccc}
P & Q & R & S \\
P & 2 & 1 & 0 & 0 \\
Q & 1 & 0 & 2 & 0 \\
R & 0 & 2 & 0 & 1 \\
S & 0 & 1 & 0 \end{array}$

Question 4

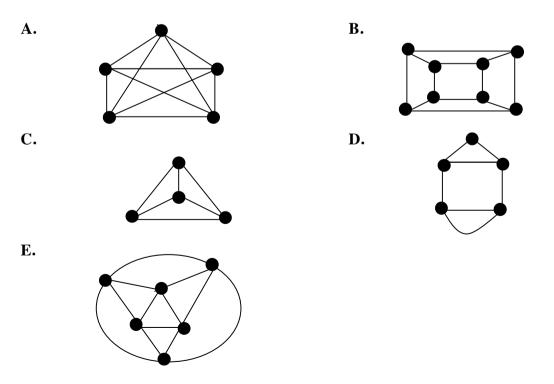


In the above directed graph, the number of other vertices reachable from vertex A is

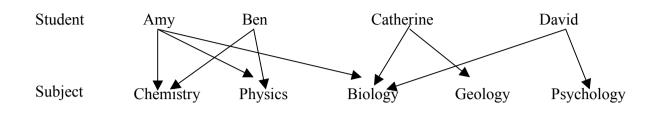
- **A.** 0
- **B.** 1
- **C.** 2
- **D.** 3
- **E.** 4

Question 5

Which one of the following is not a planar graph?



Question 6

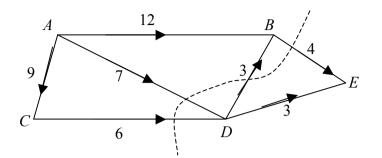


Amy, Ben, Catherine and David study some of the science subjects, namely, Chemistry, Physics, Biology, Geology and Psychology.

Which one of the following statements is **not** true with regard to the above students and their subjects.

- **A.** There are more students doing physics than geology.
- **B.** Amy and Catherine study four of the subjects between them.
- **C.** Amy studies more science subjects than any of the other students.
- **D.** Fewer students study psychology than any other subject.
- **E.** Biology is the most popular of these subjects.

Question 7



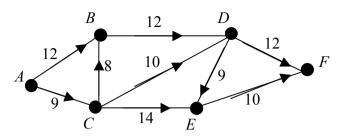
The capacity of the cut in the above graph is

A.

7

- **B.** 9
- **C.** 13
- **D.** 17
- **E.** 20

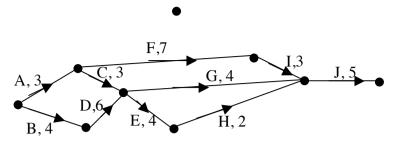
Question 8



The above graph shows a number of one -way roads and the distances in kilometres along each road. Fred wants to travel from A to F along the shortest route. The number of kilometres that Fred will travel is

- **A.** 28 km
- **B.** 31 km
- **C.** 33 km
- **D.** 36 km
- **E.** 44 km

Question 9



The critical path for the project above where the time for each activity is given in days is

- A. B-D-E-H-J
- **B.** B D G J
- $\mathbf{C}. \qquad A-F-I-J$
- **D.** A C G J
- **E.** A-C-E-H-J

End of Module 5

Before answering these questions you **must** shade the Matrices box on the answer sheet for multiple-choice questions.

Question 1

If $4\begin{bmatrix} a & 3\\ 2 & -1 \end{bmatrix} = \begin{bmatrix} -2 & b\\ c & d \end{bmatrix}$ then the values of *a*, *b*, *c* and *d* respectively are

- **A.** -2,12,8,-4
- **B.** $-\frac{1}{2}$,12,8,-4
- C. $-2, \frac{4}{3}, \frac{1}{2}, -\frac{1}{4}$
- **D.** $-\frac{1}{2}, \frac{4}{3}, \frac{1}{2}, -\frac{1}{4}$
- **E.** $-\frac{1}{2}, \frac{3}{4}, \frac{1}{2}, -\frac{1}{4}$

Question 2

If A is a 3×1 matrix and B is a 1×3 matrix, then matrix AB is a

- A. 3×3 matrix
- **B.** 1×1 matrix
- **C.** 1×3 matrix
- **D.** 3×1 matrix
- **E.** 4×4 matrix

Question 3

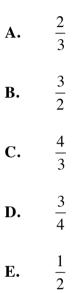
If
$$A = \begin{bmatrix} p & q \\ r & s \end{bmatrix}$$
 then the inverse of A is
A. $\frac{1}{qr - ps} \begin{bmatrix} -p & r \\ q & -s \end{bmatrix}$
B. $\frac{1}{qr - ps} \begin{bmatrix} s & -q \\ -r & p \end{bmatrix}$
C. $\frac{1}{ps - qr} \begin{bmatrix} s & -r \\ -q & p \end{bmatrix}$
D. $\frac{1}{ps - qr} \begin{bmatrix} -p & r \\ q & -s \end{bmatrix}$
E. $\frac{1}{ps - qr} \begin{bmatrix} s & -q \\ -r & p \end{bmatrix}$

Question 4

The value of *t* for which the simultaneous equations

$$tx + 2y = 9$$
$$2x + 3y = 12$$

have no solution is



Question 5

If
$$PA + B = C$$
 where
 $A = \begin{bmatrix} 2 & 5 \\ 1 & 2 \end{bmatrix}, B = \begin{bmatrix} 4 & -3 \\ 2 & -1 \end{bmatrix}, C = \begin{bmatrix} 1 & 2 \\ -1 & 3 \end{bmatrix}$
then B equals

then P equals

 A.
 $\begin{bmatrix} 5 & -13 \\ 8 & -19 \end{bmatrix}$

 B.
 $\begin{bmatrix} 9 & -10 \\ -3 & 3 \end{bmatrix}$

 C.
 $\begin{bmatrix} -9 & 10 \\ 3 & -3 \end{bmatrix}$

 D.
 $\begin{bmatrix} 11 & -25 \\ 10 & -23 \end{bmatrix}$

$$\mathbf{E.} \quad \left[\begin{array}{cc} -11 & 25 \\ -10 & 23 \end{array} \right]$$

Question 6

If
$$A = \begin{bmatrix} 2 & 5 \end{bmatrix}$$
, $B = \begin{bmatrix} 4 & 2 \\ 6 & 3 \end{bmatrix}$ and $C = \begin{bmatrix} 6 \\ 4 \\ 2 \end{bmatrix}$ then

- A. AC exists and B^{-1} does not exist
- **B.** *CA* exists and B^{-1} does not exist
- **C.** B^{-1} exists and *AB* exists
- **D.** B^{-1} does not exist and *BA* does exist
- **E.** *BC*,*BA* and *CA* do not exist

Question 7

When Martha is on time for school one day, she has a 90% chance of being on time for school the next day. When Martha is late for school one day she has a 60% chance of being late for school the next day. The probability that Martha will be late for school on Wednesday if she is on time for school on Monday is

The element in the second row first column of the answer to

 A.
 $\begin{bmatrix} 0.9 & 0.4 \\ 0.1 & 0.6 \end{bmatrix}^2 \begin{bmatrix} 1 \\ 0 \end{bmatrix}$

The element in the first row second column of the answer to

B. $\begin{bmatrix} 0.9 & 0.4 \\ 0.1 & 0.6 \end{bmatrix}^2 \begin{bmatrix} 1 \\ 0 \end{bmatrix}$

The element in the second row first column of the answer to

 $\mathbf{C.} \qquad \left[\begin{array}{c} 0.9 & 0.4 \\ 0.1 & 0.6 \end{array} \right]^3 \left[\begin{array}{c} 1 \\ 0 \end{array} \right]$

The element in the first row second column of the answer to

D. $\begin{bmatrix} 0.9 & 0.4 \\ 0.1 & 0.6 \end{bmatrix}^3 \begin{bmatrix} 1 \\ 0 \end{bmatrix}$

The element in the second row first column of the answer to

E. $\begin{bmatrix} 0.9 & 0.4 \\ 0.1 & 0.6 \end{bmatrix}^2 \begin{bmatrix} 1 \\ 1 \end{bmatrix}$

Question 8

The number of apples, oranges and bananas sold at a market for two successive weeks is given in the matrix below.

apples	oranges	bananas
--------	---------	---------

Week	1	200	150	300
WEEK	2	300	80	250

If the cost of an apple, orange and banana is \$2.00, \$1.50 and \$1.80 respectively, then the total amount of money taken for the two week period is

- **A.** \$850
- **B.** \$1165
- **C.** \$1170
- **D.** \$1485
- **E.** \$2335

Question 9

Cinema tickets are \$20 for adults and \$8 for children. When a total of 3200 people attended the cinema, the receipts from all the tickets were \$40900. The number of adults, x, and the number of children, y, who attended the cinema can be found by evaluating

A.

$$\begin{bmatrix} 20 & 8 \\ 1 & 1 \end{bmatrix} \begin{bmatrix} 40900 \\ 3200 \end{bmatrix}$$

 B.

$$\begin{bmatrix} 1 & -8 \\ -1 & 20 \end{bmatrix} \begin{bmatrix} 40900 \\ 3200 \end{bmatrix}$$

 C.

$$\frac{1}{12} \begin{bmatrix} 40900 \\ 3200 \end{bmatrix} \begin{bmatrix} 1 & -8 \\ -1 & 20 \end{bmatrix}$$

 D.

$$\frac{1}{12} \begin{bmatrix} 2 & -1 \\ -5 & 1 \end{bmatrix} \begin{bmatrix} 3200 \\ 10225 \end{bmatrix}$$

 E.

$$-\frac{1}{3} \begin{bmatrix} 2 & -1 \\ -5 & 1 \end{bmatrix} \begin{bmatrix} 3200 \\ 10225 \end{bmatrix}$$

End of Module 6

End of 2011 Further Mathematics Trial Examination 1 Multiple Choice Question Book

Kilbaha Multimedia Publishing	Tel: (03) 9018 5376
PO Box 2227	Fax: (03) 9817 4334
Kew Vic 3101	kilbaha@gmail.com
Australia	http://kilbaha.com.au