

This document is protected by Copyright. Use must be in accordance with Ts & Cs - <u>https://qats.com.au/QATs-Ts-and-Cs.pdf</u> For purchasing school's classroom use only. Not for electronic distribution or upload.

NAME: \_\_\_\_\_

# **VCE<sup>®</sup> General Mathematics**

# **UNITS 3 & 4 Practice Written Examination 1**

# Reading time: 15 minutes Writing time: 1 hour 30 minutes

# **MULTIPLE-CHOICE QUESTION BOOK**

Structure of book					
Number of Questions	Number of questions	Number of			
	to be answered	marks			
40	40	40			
		Total 40			

# • Students are permitted to bring into the examination room: pens, pencils, highlighters, erasers, sharpeners, rulers, one bound reference, one approved technology (calculator or software) and, if desired, one scientific calculator. Calculator memory DOES NOT need to be cleared. For approved CAS, full functionality may be used.

• Students are NOT permitted to bring into the examination room: blank sheets of paper and/or correction fluid/tape.

# Materials supplied

- Question and answer book of 22 pages
- Answer sheet for multiple-choice questions
- Additional space is available at the end of the book if you need extra paper to complete an answer.

#### Instructions

- Write your **student name** in the space provided above on this page.
- Unless otherwise indicated, the diagrams in this book are **not** drawn to scale.

Students are NOT permitted to bring mobile phones and/or any other unauthorised electronic devices into the examination room.

©2024

Published by QATs. Permission for copying in purchasing school only. VCE is a registered trademark of the VCAA.

#### Instructions

Answer **all** questions in pencil on the answer sheet provided for Multiple-Choice Questions. Choose the response that is **correct** for the question.

A correct answer scores 1; an incorrect answer scores 0.

Marks will **not** be deducted for incorrect answers.

No marks will be given if more than one answer is completed for any question.

Unless otherwise indicated, the diagrams are not drawn to scale.

# Data Analysis

Use the following information to answer Questions 1, 2, and 3.

The mass of **15** puppies were recorded in grams after 3 weeks from birth as shown in the table below.

154	182	196	252	280
308	350	378	406	448
588	700	812	924	1036

# **Question 1**

The mean mass of the data set, in grams, is

- **A.** 378
- **B.** 467.6
- **C.** 438.38
- **D.** 501
- **E.** 6047.07

# **Question 2**

If another puppy was born, what mass would it need to be for the group to have a mean mass of 470 g?

- **A.** 16
- **B.** 470
- **C.** 501
- **D.** 506
- **E.** 7520

©2024

A measure of spread of the data, in grams, is

- **A.** 212
- **B.** 448
- **C.** 880
- **D.** 501
- **E.** 1036

Use the following information to answer Questions 4, 5, and 6.

The mass of the puppies for a specific breeder is approximately normally distributed with a mean of 1.67 kg and a standard deviation of 0.27 kg.

# **Question 4**

Over decades of breeding, this breeder has produced 372 puppies. Using the 68-95-99.7 rule, the number of puppies that are within 1.13 kg and 1.94 kg is

- **A.** 186
- **B.** 253
- **C.** 303
- **D.** 353
- **E.** 371

# **Question 5**

The Z-score of a puppy with a mass of 2.13 kg is

- **A.** 2.25
- **B.** 1.70
- **C.** -1.70
- **D.** 7.8
- **E.** 0.57

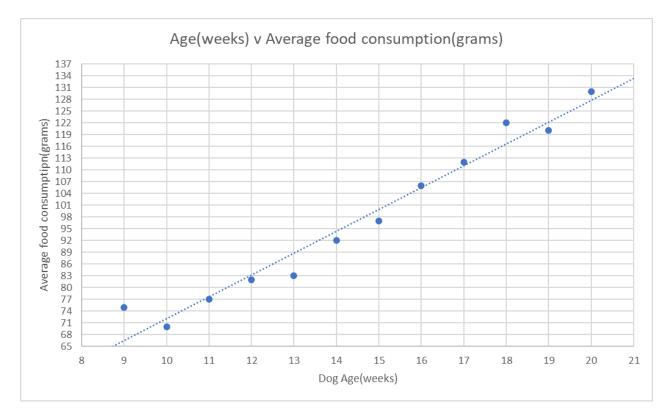
#### ©2024

What percentage of the puppies would lie between 1.40 kg and 2.21 kg?

- **A.** 68
- **B.** 95
- **C.** 99.7
- **D.** 50
- **E.** 81.5

# Use the following information to answer Questions 7-10

A graph of the average food consumption (grams) v puppy age (weeks) is shown below.



# **Question 7**

The median amount of food consumption for the puppies is closest to

- **A**. 92
- **B.** 94.5
- **C.** 97
- **D.** 97.17
- **E.** 104

#### ©2024

The equation of the Regression line is closest to

- **A.** f ood = 5.5(Age) 17.5
- **B.** f ood = 5.5(Age) + 17.5
- **C.** Age = 5.5(food) 17.5
- **D.** Age = 5.5(f ood) + 17.5
- **E.** f ood = 5.5(Age) + 8.7

# **Question 9**

Given that the actual amount of food eaten in week 18 was 122 grams, what is the value of the residual?

**A.** 6

- **B**. -6
- **C.** 0
- **D.** 116
- **E.** 18

#### **Question 10**

From the graph it can be concluded that

- A. as age increases the food consumption likely increases.
- B. as age increases the food consumption likely decreases.
- **C.** there is an increase in food consumption as time decreases.
- **D.** there is a decrease in food consumption as time increases.
- **E.** there is no relation between the 2 variables.

#### Use the following information to answer Questions 11 and 12.

A y<sup>2</sup> transformation can be applied to the following set of data to help linearise the data set.

х	1	2	3	4	5	6	7	8	9	10	11
Y	15.6	15.7	15.4	15.16	15.2	14.38	14.2	14.3	13.1	11.63	11.2

#### **Question 11**

The equation of the transformed data set is

- **A.** y = 16.78 0.44x
- **B.**  $y^2 = 16.78 0.45x$
- **C.** x = 16.78y 0.45
- **D.**  $x = 16.78y^2 0.45$
- **E.**  $y^2 = 274.53 11.92x$

#### **Question 12**

The strength of the transformed data set can be best described as

- **A.** Strong Positive
- B. Moderate Positive
- C. Strong Negative
- D. Moderate Negative
- E. Weak relationship

#### Use the following information to answer Questions 13 and 14.

The average monthly spend of a family was tracked over two years and shown below.

 					2015						
1	2	3	4	5	6	7	8	9	10	11	12
141.16	120.75	118	116.50	80.75	62.15	75.16	88.75	121.74	124.20	208.05	232.67

	1	2	3	4	5	6	7	8	9	10	11	12
_												
	239.12	253	248.33	172.79	166.29	112.10	115.81	153.04	164.91	202.77	244.09	253.49

#### **Question 13**

The time series features that are evident in the data are

- A. upward trend.
- B. seasonality.
- **C.** downward trend.
- **D.** random fluctuations.
- E. seasonality with upward trend.

#### **Question 14**

The value of the 2015 June spend with 5 median smoothing is

- **A.** 62.15
- **B.** 75.16
- **C.** 80.75
- **D.** 88.75
- **E.** 116.50
- ©2024

Use the following information to answer Questions 15 and 16.

Quarter	Q1	Q2	Q3	Q4
Average Shopping Bill	\$262	\$208	\$114	\$216
Seasonl Index	1.31		0.57	1.08

# **Question 15**

The seasonal index for quarter 2 is

- **A.** 0.84
- **B.** 1.04
- **C.** 0.96
- **D**. 4
- **E.** 1.08

#### **Question 16**

The de-seasonalised value for quarter 4 is

- **A.** 164.89
- **B.** 200
- **C.** 207.69
- **D.** 216
- **E.** 233.28

# **Recursion and Financial Modelling**

# **Question 17**

A sequence is defined by  $U_0 = 12$ ,  $U_{n+1} = 3U_n + 4$ .

The value of  $U_7$  is

- **A.** 12
- **B.** 40
- **C.** 4804
- **D.** 30616
- **E.** 43252

# **Question 18**

A car follows the rule of  $T_0 = 37500$ .  $T_{n+1} = T_n - 7100$  per year, where T is the value of the car.

Over the span of 3 years the car travels 36000 km. How much does the car decrease in value per km of travel?

- **A.** \$0.59
- **B.** \$0.20
- **C.** \$3.13
- **D.** \$1.04
- **E.** \$7100

#### Use the following information to answer Questions 19 and 20.

Beth wants to invest \$19 000 into a savings account for two years. Beth has two options she can choose from, *Simplebank and Complex Bank*, with the following details:

Simplebank: 6.3% simple interest p/a

Complex Bak: 5.7% p/a compounding monthly

# **Question 19**

The balance of each option respectively after 2 years is

- **A.** \$21 394 & \$21 288.54
- **B.** \$2394 & \$2288.54
- **C.** \$21 394 & \$20 111.75
- **D.** \$20 111.75 & \$21 288.54
- **E.** \$2394 & \$21 288.54

#### **Question 20**

The effective interest rate of Complex Bank is

- **A.** 5.85
- **B.** 5.7
- **C.** 6.3
- **D.** 6.49
- **E.** 5.8

## Use the following information to answer Questions 21 – 23.

To buy a house, Beth takes out a loan for \$873 654. The loan charges interest monthly and follows the rule:

 $T_0 = 873654, T_{n+1} = 1.00525T_n - 5824.30$ 

# **Question 21**

The value of the annual interest rate per year is

- **A.** 5.85
- **B.** 5.7
- **C.** 6.3
- **D.** 6.49
- **E.** 5.8

#### **Question 22**

The final payment will not be a normal payment, The amount that Beth will be required to pay is

- **A.** \$5824.30
- **B**. \$0
- **C.** \$1202.68
- **D.** \$4621.62
- **E.** \$4597.48

#### **Question 23**

The time it takes to pay off the loan will be

- **A.** 24 years.
- B. 24 years 7 months.
- C. 24 years 8 months.
- D. 288 years.
- E. 296 years.

#### ©2024

A bank account that follows the rule  $T_0 = 350000$ ,  $T_{n+1} = 1.0047T_n - 1645$  is an example of which type of account?

- A. Perpeuity
- **B.** Annuity
- C. Simple interest
- D. Reducing balance loan
- E. Unit cost

#### Matrices

#### **Question 25**

The inverse of the matrix  $A = \begin{bmatrix} 7 & -3 & -3 \\ -1 & 1 & 0 \\ -1 & 0 & 1 \end{bmatrix}$  is the same as the transpose of which of the

following matrices?

Α.	$\begin{bmatrix} 1 & 1 \\ 3 & 3 \\ 3 & 3 \end{bmatrix}$	1 3 4	
В.	$\begin{bmatrix} 1 & 3 \\ 1 & 4 \\ 1 & 3 \end{bmatrix}$	3 3 4	
C.	$\begin{bmatrix} 7\\ -3\\ -3 \end{bmatrix}$	-1 1 0	$\begin{bmatrix} -1 \\ 0 \\ 1 \end{bmatrix}$
D.	$\begin{bmatrix} 1 & 1 \\ 3 & 4 \\ 3 & 3 \end{bmatrix}$	1 3 4	
E.	$\begin{bmatrix} -1 \\ -3 \\ -3 \end{bmatrix}$	- 1 1 0	$\begin{pmatrix} -1\\ 1\\ 0 \end{bmatrix}$

# **Question 26**

Let  $K = \begin{bmatrix} 1 & -2 & -7 & -14 \\ 3 & 0 & -5 & -12 \end{bmatrix}$ . The element in row *i* and column *j* is  $K_{ij}$ . The rule for matrix K is

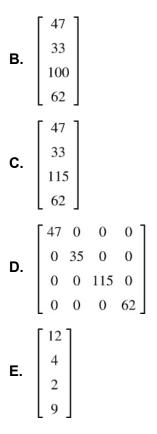
- **A.** k = i + j
- **B.** k = i + 2j
- **C.** k = i 2j
- **D.**  $k = i j^2$
- **E.**  $K = 2i j^2$

#### ©2024

The product of the two matrices S and T shown below is

$$S = \begin{bmatrix} 1 & 4 & 5 & 1 \\ 1 & 2 & 2 & 1 \\ 4 & 4 & 3 & 5 \\ 1 & 3 & 1 & 4 \end{bmatrix} and T = \begin{bmatrix} 12 \\ 4 \\ 2 \\ 9 \end{bmatrix}$$

# A. undefined



Below are the results of a school team round-robin sports event.

$$\begin{array}{c|c}
 Loss \\
 A & \begin{bmatrix} 0 & 0 & 1 & 0 \\ 1 & 0 & 1 & 1 \\ C & 0 & 0 & 0 \\ D & 1 & 0 & 0 & 0 \\ \end{array}$$

T

The winner was found via the sum of one and two step dominance. Which team finished second?

- **A**. A
- **B.** B
- **C**. C
- **D**. D
- E. Second place was a tie

# **Question 29**

The matrix below models the population change for a breed of cichlid over 5 years.

0-1 1-2 2-3 3-4 4-5

Γ	0	0	1.1	0.6	0.2
	.6	0	0	0	0
	0	.6	0	0	0
	0	0	.8	0	0
L	0	0	0	.2	0

Which of the following is not true?

- A. 40% of the fish survive birth
- B. 60% survive year 1-2
- C. Birth rate of 2-3 year old fish is the highest
- **D.** Most births are in 2-3 years old
- E. No fish make it to 5 years

Use the following information to answer Questions 30 and 31.

An online gaming platform offers 4 different games to play in a competition. The games are ABA2K (A), BTA (B), COB (C) and Demons (D). The pattern of play for users follows the transition diagram below.

$$This time$$

$$A \quad B \quad C \quad D$$

$$T = \begin{bmatrix} .8 & .3 & .1 & .05 \\ .02 & .4 & .05 & .1 \\ .1 & .2 & .75 & .25 \\ .08 & .1 & .1 & .6 \end{bmatrix} \begin{bmatrix} A \\ B \\ C \\ D \end{bmatrix}$$
next time

# **Question 30**

If 30 people were playing BTA, how many will play Demons next time?

**A.** 0.1

- **B.** 3
- **C.** 10
- **D.** 12
- **E.** 30

# Question 31

In the long run, which game will have the most players?

- **A**. A
- **B.** B
- **C**. C
- **D.** D
- **E**. A & D

#### ©2024

A farmer keeps track of his stock so that it follows the transition between fields A and B as shown below.

$$A \quad B$$
$$T = \begin{bmatrix} .7 & .6 \\ .3 & .4 \end{bmatrix} B$$

Due to selling and buying stock the recurrence relation for the farm is

$$S_0 = \begin{bmatrix} 1200 \\ 600 \end{bmatrix}, S_{n+1} = T \times S_0 + \begin{bmatrix} -100 \\ 50 \end{bmatrix}$$

After three weeks, the population of field A is

- **A.** 1200
- **B.** 1100
- **C.** 1060
- **D.** 1026
- **E.** 650

## Networks

#### **Question 33**

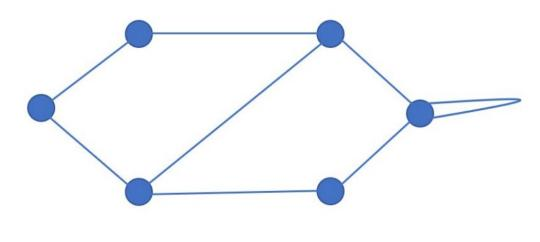
To satisfy Euler's formula, a graph with six edges and three faces would need to have how many vertices?

- **A**. 2
- **B.** 3
- **C**. 4
- **D.** 5
- **E.** 6

# **Question 34**

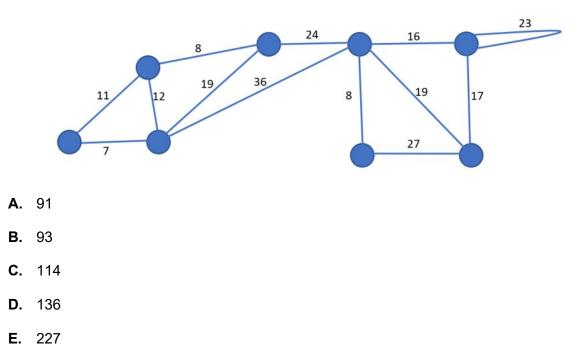
The graph below has how many of the following types of routes:

An Eulerian Trail, An Eulerian Circuit, A Hamiltonian Path, A Hamiltonian Cycle



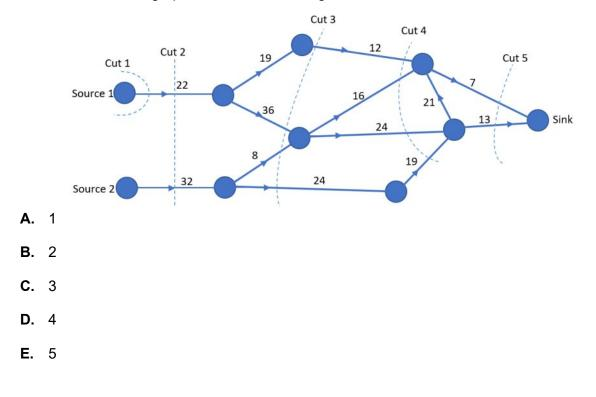
- **A**. 0
- **B.** 1
- **C**. 2
- **D.** 3
- **E**. 4

The minimum length needed to run services to each of the vertices in the map below is

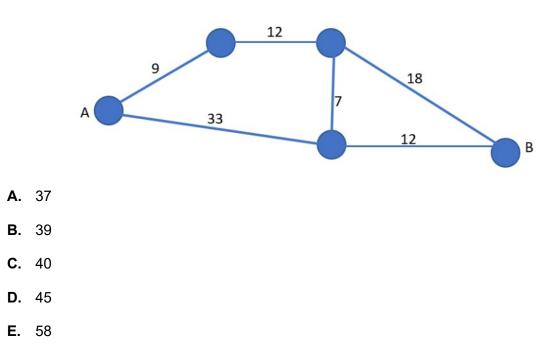


# **Question 36**

The max flow in the graph below is found using which cut?



To get from A to B in the below graph, the shortest path length is



# **Question 38**

By solving the Bipartite graph below, determine the person who will be selected to play Basketball.

Air Hockey David Basketball Seth Cricket Jess Downball Mark E-SportsRemi

- A. David
- B. Seth
- C. Jess
- D. Mark
- E. Remi

#### Use the following information to answer Questions 39 and 40

The activity table below is used to define a series of events that are all connected.

Activity	Predecessor	Time taken
A	-	3
В	-	4
С	A	10
D	С	15
E	С	10
F	В	12
G	E	12
Н	D	8
I	F	16
J	F	13
K	G,H,I	9
L	J	5

# **Question 39**

The earliest start time for activity I is

- **A.** 16
- **B.** 32
- **C.** 10
- **D.** 12
- **E.** 20

There is the ability to change the time of some of the events, but this would come at a cost as seen in the table below.

Activity	С	G	K
Max Days can be reduced	3	4	2
Cost per day	\$500	\$200	\$300

Given these possibilities, the new completion time is now 40 days. How much will it cost to do this?

- **A.** \$1000
- **B.** \$1100
- **C.** \$2100
- **D.** \$2300
- **E.** \$2900

# END OF EXAMINATION



This document is protected by Copyright. Use must be in accordance with Ts & Cs - <u>https://qats.com.au/QATs-Ts-and-Cs.pdf</u> For purchasing school's classroom use only. Not for electronic distribution or upload.

# **VCE<sup>®</sup> General Mathematics**

# **Unit 3 and 4 Practice Written Examination 1**

# **ADVICE FOR TEACHERS**

©2024

Published by QATs. Permission for copying in purchasing school only. VCE is a registered trademark of the VCAA.

# **Solution Pathway**

Below are sample answers. Please consider the merit of alternative responses.

Question	Correct Answer	Explanation
1	В	$\frac{\sum x}{n} = \frac{7014}{15} = 467.6$
2	D	$470 = \frac{7014 + x}{16} \text{ gives } x = 506$
3	В	Range is 882, not an option. IQR is 488
4	С	1.13 and 1.94 is 81.5% of the data, thus 303 puppies
5	В	$Z = \frac{2.13 - 1.67}{0.27} = 1.7037$
6	E	2 above the mean, and 1 below is 81.5%
7	В	12 data points, between $6^{th}$ and $7^{th}$ is the median, 94.5
8	В	y - 122 = 5.5(x - 19) gives $y = 5.5x + 17.5$
9	Α	122-116 = 6
10	Α	Positive graph, both variables increasing
11	E	After squaring the y values and doing a regression E is the answer
12	С	r value is -0.9370
13	E	At month 6 each year there is a minimum, and the data is on the increase
14	С	Median of 116.5, 80.75, 62.15, 75.16, and 88.75 is 80.75
15	В	4-(1.31+0.57+1.08) = 1.04
16	В	$deseasonalised = \frac{216}{1.08} = 200$
17	D	After 7 steps D is the answer
18	Α	$\frac{36000}{3} = 12000, \frac{7100}{12000} = 0.59166$

©2024

40	•	(10000×(2×2))								
19	A	simple: $19000 + \left(\frac{19000 \times 6.3 \times 2}{100}\right) = 21394$								
		$complex: 19000 \left(1 + \frac{5.7}{\frac{12}{100}}\right)^{24} = 21288.5439$								
		$\left(\begin{array}{c} \frac{12}{100} \end{array}\right)$								
20	А	$\left[ \left( 1 + \frac{5.7}{100(12)} \right)^{12} - 1 \right] 100 = 5.8513$								
21	С	$(1.00525 - 1) \cdot 12 \cdot 100 = 6.3$								
22	D	Setting interest as 6.3, payment as 5824.30, future value as 0 and initial as -873654 gives the amount owing before the last payment as 4597.48								
		Setting 4597.48 as the initial for 1 period gives a final payment of 4621.62								
23	С	The setting from question 22, show 296 months, that is 24 years 8 months								
24	Α	1645 is the interest earnt of the initial value, thus perpetuity								
25	D	Inverse of A is $\begin{bmatrix} 1 & 3 & 3 \\ 1 & 4 & 3 \\ 1 & 3 & 4 \end{bmatrix}$ , the same as the transpose of D								
26	E	Subbing in 1,1 into any position gives E as the only option								
27	С	Product being multiplication gives C								
28	D	When adding the 2-steps gives A=1, B=5, C=0 and D=2, second is D								
29	Α	60% survive birth not 40%								
30	В	$30 \times .1 = 3$								
31	Α	A has the highest total percentage								
32	D	After 3 weeks S3 is, $s_3 = \begin{bmatrix} 1026 \\ 624 \end{bmatrix}$								
33	D	Euler's formula is $v + f = e + 2$ , $v = 6 - 3 + 2 = 5$								
34	D	Graph has a Euler trail, Hamiltonian Path and Hamiltonian Cycle								
35	Α	Min spanning tree is 91								

36	Е	Min cut is cut 5, thus the max flow
37	В	Shortest path is 9+12+18
38	E	Solving results in David with Air Hockey, Seth with Downball, Jess with Cricket, Mark with E-Sports and Remi with basketball
39	Α	I is preceded by F and B, which is 4+12=16
40	С	To get to 40, reducing C by 3, and k by 2 is 2100

Quick Marking Grid

Question Question									Questio	Question													
1	Α	В	С	D	Е	17	Α	В	С	D	Е	25	А	В	С	D	Е	33	Α	В	С	D	Е
2	Α	В	С	D	Е	18	Α	В	С	D	Е	26	А	В	С	D	Ш	34	Α	В	С	D	Е
3	Α	В	С	D	Е	19	Α	В	С	D	Е	27	А	В	С	D	Е	35	Α	В	С	D	Е
4	Α	В	С	D	Е	20	Α	В	С	D	Е	28	А	В	С	D	Е	36	Α	В	С	D	Е
5	Α	В	С	D	Е	21	Α	В	С	D	Е	29	Α	В	С	D	Е	37	Α	В	С	D	Е
6	Α	В	С	D	Е	22	Α	В	С	D	Е	30	Α	В	С	D	Е	38	Α	В	С	D	Е
7	Α	В	С	D	Е	23	Α	В	С	D	Е	31	Α	В	С	D	Е	39	Α	В	С	D	Е
8	Α	В	С	D	Е	24	Α	В	С	D	Е	32	Α	В	С	D	Е	40	Α	В	С	D	Е
9	Α	В	С	D	Е																		
10	Α	В	С	D	Е																		
11	Α	В	С	D	Е																		
12	Α	В	С	D	Е																		
13	Α	В	С	D	Е																		
14	Α	В	С	D	Е																		
15	Α	В	С	D	Е																		
16	Α	В	С	D	Ε																		