T05-T06 Mixed Application Questions – Part 2

Instructions: CAS is permitted.

Question 1

A liquid has been heated using a heating element. The liquid then cools down according to the model $L(t)=40e^{-kt}+20$, where $L^{\circ}C$ is the temperature of the liquid and t is the time in minutes from the time the heating element is first switched off. The value of k is different for different types of liquid.

a. What is the temperature of the liquids when the heating is first switched off?

1 mark

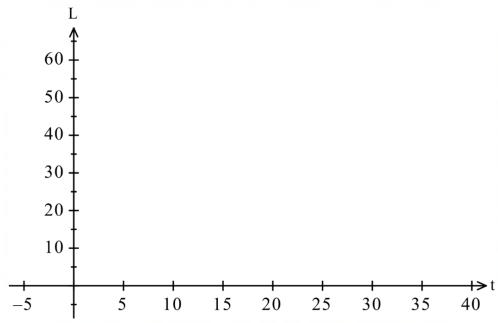
b. If a particular liquid cools to $50^{\circ}C$ after three minutes, find the value of k, to three decimal places, for this liquid.

2 marks

c. For another liquid the value of k is 0.157. How many minutes will it take for this liquid to cool to half its temperature when the heating element was first switched off? Give your answer to one decimal place.

2marks

d. Sketch the graph of y = L(t), where $L(t) = 40e^{-0.157t} + 20$ for $0 \le t \le 30$ on the axes below, showing any the coordinates of any axis intercepts and giving the equation of any asymptotes.



3 marks

e.	Another liquid is heated for 10 minutes. It's temperature, L_1 $^{\circ}$ C , is given by the rule
	$L_1 = a(t+b)^2 + 2$, $0 \le t \le 10$ where a and b are positive real numbers and t is measured
	in minutes from when the liquid is placed on a heating element.

When it is first placed on the heating element the temperature of this liquid is $5^{\circ}C$ and after 3 minutes of being heated its temperature is $14^{\circ}C$

i. By forming and solving a set of two simultaneous equations, show that $a=\frac{1}{3}$ and b=3. Full algebraic working must be shown.

2 marks

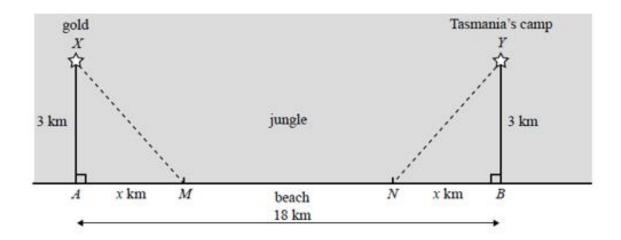
ii. Sketch the graph of L_1 on the axes given in d) showing the coordinates of any end points.

2 marks

iii. If the heating element for the liquid in part c) is turned off at the same time as the liquid in part d) is put on the heating element, find the number of minutes correct to one decimal place when the these two liquids will be the same temperature.

Tasmania Jones is in the jungle, digging for gold. He finds the gold at X which is $3 \, km$ from point A. Point A is on a straight beach.

Tasmania's camp is at Y which is a distance of $3 \, km$ from a point B. Point B is also on the straight beach. AB = 18 km and $AM = NB = x \, km$ and $AX = BY = 3 \, km$.



While he is digging up the gold, Tasmania is bitten by a snake which injects toxin into his blood. After he is bitten, the concentration of the toxin in his bloodstream increases over time according to the equation $y = 50 \log_e (1 + 2t)$

where y is the concentration, and t is the time in hours after the snake bites him.

The toxin will kill him if its concentration reaches 100.

a. Find the time, to the nearest minute, that Tasmania has to find an antidote (that is, a cure for the toxin).

2 marks

Tasmania has an antidote to the toxin at his camp. He can run through the jungle at 5km/h and he can run along the beach at 13km/h.

b. Show that he will not get to the antidote in time if he runs directly to his camp through the jungle.

1 mark

In order to get the antidote, Tasmania runs through the jungle to M on the beach, runs along the beach to N and then runs through the jungle to the camp at Y. M is $x \, km$ from A and N is $x \, km$ from B (See diagram).

c. Show that the time taken to reach the camp, T hours, is given by $T = 2\left(\frac{\sqrt{9+x^2}}{5} + \frac{9-x}{13}\right)$.

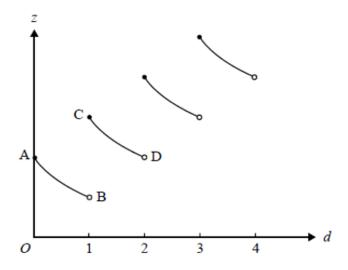
2 marks

d. If x = 1.25, show that he gets to his camp in time to get the antidote.

At his camp, Tasmania Jones takes a capsule containing 16 units of antidote to the toxin. After taking the capsule the quantity of antidote in his body decreases over time.

At exactly the same time on successive days, he takes another capsule containing $16\,\mathrm{units}$ of antidote and again the quantity of antidote decreases in his body.

The graph of the quantity of antidote z units in his body at time d days after taking the first capsule looks like this (See graph below). Each section of the curve has exactly the same shape as curve AB.



The equation of the curve AB is $z = \frac{16}{d+1}$.

e. Write down the coordinates of the points A and C.

2 marks

f. Find the equation of the curve *CD*.

2 marks

Tasmania will no longer be affected by the snake toxin when he first has 50 units of the antidote in his body.

g. Assuming he takes a capsule at the same time each day, on how many days does he need to take a capsule so that he will no longer be affected by the snake toxin?

1 mark

Question 3

NOTE: A continuous function appears as one smooth curve, with no holes or gaps. Continuous graphs are those that can be drawn without lifting a pencil.

Tasmania Jones is attempting to recover the lost Zambeji diamond. The diamond is buried at a point 4 km into Death Gorge, which is infested with savage insects. In order to recover the diamond, Tasmania will need to run into the gorge, dig up the diamond and return the same way that he came.

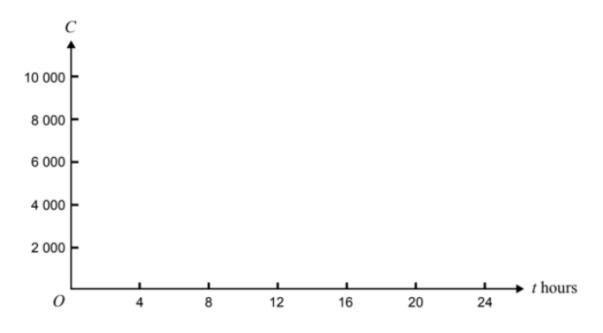
The concentration of insects in the gorge is a **continuous** function of time. The concentration *C*, insects per square metre, is given by

$$C(t) = \begin{cases} 1000(\cos\left(\frac{\pi(t-8)}{2}\right) + 2)^2 - 1000 & 8 \le t \le 16 \\ m & 0 \le t < 8 \quad or \quad 16 < t \le 24 \end{cases}$$

Where *t* is the number of hours after midnight and *m* is a real constant.

a. What is the value of *m*?

b. Sketch the graph of *C* for $0 \le t \le 24$



3 marks

c. What is the minimum concentration of insects and at what value(s) of *t* does that occur?

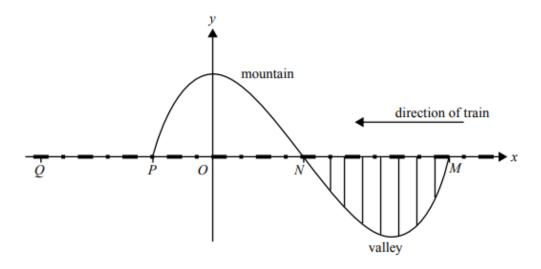
2 marks

The insects infesting the gorge are known to be deadly if their concentration is more than 1250 insects per square metre.

d. At what time after midnight does the concentration of insects first stop being deadly?

e.	a 24-hour period, what is the total length of time for which the concentration of is less than 1250 insects per square metre?					
		2 marks				
Due to the uneven surface of the gorge, the time, <i>T</i> minutes, that Tasmania will take to ru						
the gor	ge is give	en by $T=p(q^x-1)$, where p and q are constants.				
f.		hia knows that it will take him 5 minutes to run the first kilometre and 12.5 minutes first two kilometres. Find the values of p and q .	to			
	ii.	Find the length of time that Tasmania will take to run the 4 km to reach the buried diamond.				
		2 + 1 = 3 marks				

g.	asmania takes 19 minutes to dig up the diamond and he is able to run back through the orge in half the time it took him to reach the diamond. Show that it is possible for him t				
	recover the diamond successfully and state how much time he has to spare.	111 10			
	3 ma	arks			
	See Question 4 on the next page				



A train is travelling at 120 km/h along a straight level track from M towards Q.

The train will travel along a section of track MNPQ.

Section MN passes along a bridge over a valley.

Section NP passes through a tunnel in a mountain.

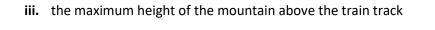
Section PQ is 6.2 km long.

From *M* to *P*, the curve of the valley and the mountain, directly below and above the train track, is modelled by the graph of $y = \frac{1}{200}(x^3 - 6x^2 + 16)$. All measurements are in kilometers.

- **a.** Find, giving exact values:
 - i. the co-ordinates of M and P

1 mark

ii. the maximum depth of the valley below the train track



iv. the length of the tunnel.

1 mark

1 mark

The driver sees a large rock on the track at point *Q*, 6.2 km from *P*. The driver puts on the brakes at the instant that the front of the train comes out of the tunnel at *P*.

From its initial speed of 120 km/h, the train slows down from point P so that its speed v km/h is given by

$$y = k \log_e \left(\frac{(d+1)}{7} \right)$$

Where d km is the distance of the front of the train from P and k is a real constant.

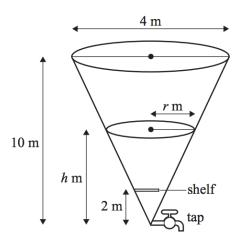
b. Find the exact value of *k*.

1 mark

c. Find the exact distance from the front of the train to the large rock when the train finally stops.

Tasmania Jones is in the jungle, searching for the Quetzalotl tribe's valuable emerald that has been stolen and hidden by a neighbouring tribe. Tasmania has heard that the emerald has been hidden in a tank shaped like an inverted cone, with a height of 10 metres and a diameter of 4 metres (as shown below).

The emerald is on a shelf. The tank has a poisonous liquid in it.



- **a.** If the depth of the liquid in the tank is *h* metres
 - **i.** Find the radius, *r* metres, of the surface of the liquid in terms of *h*.

1 mark

ii. Show that the volume of the liquid in the tank is $\frac{\pi h^3}{75}m^3$

The tank has a tap at its base that allows the liquid to run out of it. The tank is initially full. When the tap is turned on, the liquid flows out of the tank at such a rate that the depth, h metres, of the liquid in the tank is given by

$$h = 10 + \frac{1}{1600}(t^3 - 1200t),$$

Where t minutes is the length of time after the tap is turned on until the tank is empty.

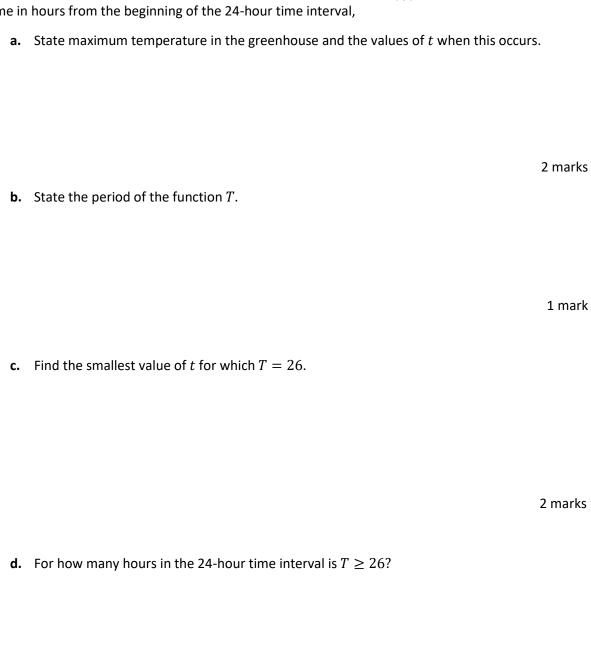
b. Show that the tank is empty when t = 20.

1 mark

c. When t = 5 minutes, find the depth of the liquid in the tank.

d.	The shelf on which the emerald is placed is 2 metres above the vertex of the cone. From moment the liquid starts to flow from the tank, find how long, in minutes, it takes un (Give your answer correct to one decimal place.)		
	2	m	narks
e.	As soon as the tank is empty, the tap turns itself off and poisonous liquid starts to flot the tank at a rate of $0.2m^3/minute$. How long, in minutes, after the tank is first empthe liquid once again reach a depth of 2 metres?		
		2 m	narks

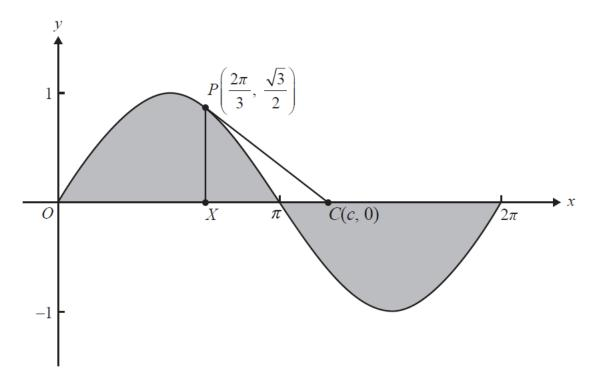
Trigg the gardener is working in a temperature controlled greenhouse. During a particular 24-hour time interval, the temperature (T °C) is given by $T(t)=25+2\cos\left(\frac{\pi t}{8}\right)$, $0\leq t\leq 24$, where t is the time in hours from the beginning of the 24-hour time interval,



Trigg is designing a garden that is to be built on flat ground. In his initial plans, he draws the graph of $y = \sin(x)$ for $0 \le x \le 2\pi$ and decides that the garden beds will have the shape of the shaded regions shown in the diagram below. He includes a garden path, which is shown as line segment PC.

The line through points $P\left(\frac{2\pi}{3}, \frac{\sqrt{3}}{2}\right)$ and C(c,0) is a tangent to the graph of $y = \sin(x)$

at point P.



e. If the gradient of PC is $-\frac{1}{2}$ Show that the value of c is $\sqrt{3} + \frac{2\pi}{3}$

In further planning for the garden, Trigg uses a transformation of the plane defined as a dilation of factor k from the x-axis and a dilation of factor m from the y-axis, where k and m are positive real numbers.

- **f.** Let X', P' and C' be the image, under this transformation, of the points X, P and C respectively.
 - i. Find the values of k and m if X'P' = 10 and X'C' = 30.

2 marks

ii. Find the coordinates of the point P'.